

### **SNS COLLEGE OF TECHNOLOGY**



Coimbatore-26
An Autonomous Institution

Accredited by NBA – AICTE and Accredited by NAAC – UGC with 'A++' Grade Approved by AICTE, New Delhi & Affiliated to Anna University, Chennai

### DEPARTMENT OF ELECTRONICS & COMMUNICATION ENGINEERING

19ECT212 - CONTROL SYSTEMS

II YEAR/ IV SEMESTER

**UNIT II – TIME RESPONSE ANALYSIS** 

**TOPIC 5- STEADY STATE ERRORS** 



### **OUTLINE**



- •REVIEW ABOUT PREVIOUS CLASS
- •STEADY STATE ERROR
- •CLASSIFICATION OF CONTROL SYSTEMS
- •STEADY STATE ERROR OF UNITY FEEDBACK SYSTEMS
- •STATIC ERROR CONSTANTS
- •STATIC POSITION ERROR CONSTANT (K<sub>p</sub>)
- ACTIVITY
- •STATIC VELOCITY ERROR CONSTANT (K<sub>V</sub>)
- •STATIC ACCELERATION ERROR CONSTANT (K<sub>A</sub>)
- •EXAMPLE
- •SUMMARY





- If the output of a control system at steady state does not exactly match with the input, the system is said to have steady state error
- Any physical control system inherently suffers steady-state error in response to certain types of inputs.
- A system may have no steady-state error to a step input, but the same system may exhibit nonzero steady-state error to a ramp input.



# CLASSIFICATION OF CONTROL SYSTEMS



- Control systems may be classified according to their ability to follow
  - Step inputs,
  - Ramp inputs,
  - Parabolic inputs, and so on.
- The magnitudes of the steady-state errors due to these individual inputs are indicative of the goodness of the system.



# **CLASSIFICATION OF CONTROL SYSTEMS**



 Consider the unity-feedback control system with the following open-loop transfer function

$$G(s) = \frac{K(T_a s + 1)(T_b s + 1)\cdots(T_m s + 1)}{s^N(T_1 s + 1)(T_2 s + 1)\cdots(T_p s + 1)}$$

• It involves the term  $s^N$  in the denominator, representing N poles at the origin.

• A system is called type 0, type 1, type 2, ..., if N=0, N=1, N=2, ..., respectively.



## **CLASSIFICATION OF CONTROL SYSTEMS**



• As the type number is increased, accuracy is improved.

 However, increasing the type number aggravates the stability problem.

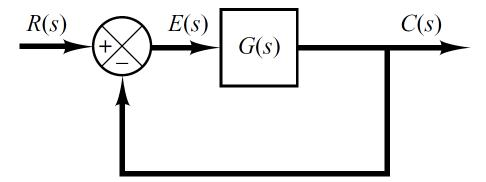
 A compromise between steady-state accuracy and relative stability is always necessary.



# STEADY STATE ERROR OF UNITY FEEDBACK SYSTEMS



Consider the system shown in following figure.



The closed-loop transfer function is

$$\frac{C(s)}{R(s)} = \frac{G(s)}{1 + G(s)} \qquad G(s) = \frac{K(T_a s + 1)(T_b s + 1) \cdots (T_m s + 1)}{s^N(T_1 s + 1)(T_2 s + 1) \cdots (T_p s + 1)}$$

# STEADY STATE ERROR OF UN





FEEDBACK SYSTEMS
Steady state error is defined as the error between the input signal and the output signal when  $t \to \infty$ .

- The transfer function between the error signal E(s) and the input signal R(s) is  $\frac{E(s)}{R(s)} = \frac{1}{1 + G(s)}$
- The final-value theorem provides a convenient way to find the steady-state performance of a stable system.
- Since E(s) is  $E(s) = \frac{1}{1 + G(s)} R(s)$
- The steady state error is

$$e_{ss} = \lim_{t \to \infty} e(t) = \lim_{s \to 0} sE(s) = \lim_{s \to 0} \frac{sR(s)}{1 + G(s)}$$

### STATIC ERROR CONSTANTS



- The static error constants are figures of merit of control systems. The higher the constants, the smaller the steady-state error.
- In a given system, the output may be the position, velocity, pressure, temperature, or the like.
- Therefore, in what follows, we shall call the output "position," the rate of change of the output "velocity," and so on.
- This means that in a temperature control system "position" represents the output temperature, "velocity" represents the rate of change of the output temperature, and so on.



# STATIC POSITION ERROR CONSTANT (Kp)



The steady-state error of the system for a unit-step input is

$$e_{ss} = \lim_{s \to 0} \frac{s}{1 + G(s)} \frac{1}{s}$$

$$= \frac{1}{1 + G(0)}$$

The static position error constant K<sub>p</sub> is defined by

$$K_p = \lim_{s \to 0} G(s) = G(0)$$

• Thus, the steady-state error in terms of the static position error constant  $K_p$  is given by  $e_{ss} = \frac{1}{1 + K}$ 



# STATIC POSITION ERROR CONSTANT

For a Type 0 system

$$K_p = \lim_{s \to 0} \frac{K(T_a s + 1)(T_b s + 1)\cdots}{(T_1 s + 1)(T_2 s + 1)\cdots} = K$$

For Type 1 or higher order systems

$$K_p = \lim_{s \to 0} \frac{K(T_a s + 1)(T_b s + 1)\cdots}{s^N(T_1 s + 1)(T_2 s + 1)\cdots} = \infty, \quad \text{for } N \ge 1$$

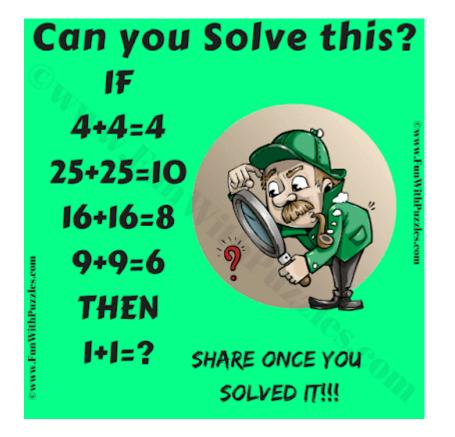
• For a unit step input the steady state error es is

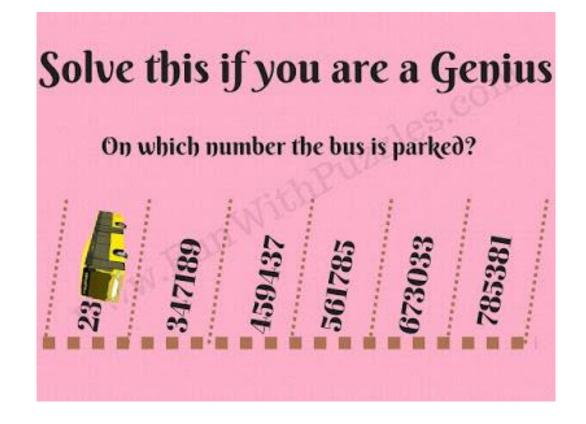
$$e_{\rm ss} = \frac{1}{1+K}$$
, for type 0 systems  $e_{\rm ss} = 0$ , for type 1 or higher systems



## **ACTIVITY-PUZZLES**









# STATIC VELOCITY ERROR CONSTANT (K<sub>V</sub>)

• The steady-state error of the system for a unit-ramp input is

$$e_{ss} = \lim_{s \to 0} \frac{s}{1 + G(s)} \frac{1}{s^2}$$
$$= \lim_{s \to 0} \frac{1}{sG(s)}$$

• The static velocity error constant K<sub>v</sub> is defined by

$$K_v = \lim_{s \to 0} sG(s)$$

• Thus, the steady-state error in terms of the static velocity error constant  $K_v$  is given by  $e_{ss} = \frac{1}{K_v}$ 



# STATIC VELOCITY ERROR CONSTANT (K<sub>V</sub>)

For a Type 0 system

$$K_v = \lim_{s \to 0} \frac{sK(T_a s + 1)(T_b s + 1)\cdots}{(T_1 s + 1)(T_2 s + 1)\cdots} = 0$$

• For Type 1 systems

$$K_v = \lim_{s \to 0} \frac{sK(T_a s + 1)(T_b s + 1)\cdots}{s(T_1 s + 1)(T_2 s + 1)\cdots} = K$$

• For type 2 or higher order systems

$$K_v = \lim_{s \to 0} \frac{sK(T_a s + 1)(T_b s + 1)\cdots}{s^N(T_1 s + 1)(T_2 s + 1)\cdots} = \infty, \quad \text{for } N \ge 2$$

# STATIC VELOCITY ERROR CONSTANT



• For a ramp input the steady state error ess is

$$e_{\rm ss} = \frac{1}{K_v} = \infty$$
, for type 0 systems

$$e_{\rm ss} = \frac{1}{K_v} = \frac{1}{K},$$

for type 1 systems

$$e_{\rm ss}=rac{1}{K_v}=0,$$

for type 2 or higher systems



# STATIC ACCELERATION ERROR CONSTANT (K<sub>A</sub>)



The steady-state error of the system for parabolic input is

$$e_{ss} = \lim_{s \to 0} \frac{s}{1 + G(s)} \frac{1}{s^3}$$

$$= \frac{1}{\lim_{s \to 0} s^2 G(s)}$$

The static acceleration error constant K<sub>a</sub> is defined by

$$K_a = \lim_{s \to 0} s^2 G(s)$$

• Thus, the steady-state error in terms of the static acceleration error constant  $K_a$  is given by

$$e_{\rm ss} = \frac{1}{K_a}$$



# STATIC ACCELERATION ERROR CONSTANT (KA)



For a Type 0 system

$$K_a = \lim_{s \to 0} \frac{s^2 K (T_a s + 1) (T_b s + 1) \cdots}{(T_1 s + 1) (T_2 s + 1) \cdots} = 0$$

• For Type 1 systems

$$K_a = \lim_{s \to 0} \frac{s^2 K (T_a s + 1) (T_b s + 1) \cdots}{s (T_1 s + 1) (T_2 s + 1) \cdots} = 0$$

• For type 2 systems

$$K_a = \lim_{s \to 0} \frac{s^2 K (T_a s + 1) (T_b s + 1) \cdots}{s^2 (T_1 s + 1) (T_2 s + 1) \cdots} = K$$

For type 3 or higher order systems

$$K_a = \lim_{s \to 0} \frac{s^2 K (T_a s + 1) (T_b s + 1) \cdots}{s^N (T_1 s + 1) (T_2 s + 1) \cdots} = \infty, \quad \text{for } N \ge 3$$



# STATIC ACCELERATION ERROR CONSTANT (K<sub>A</sub>)



• For a parabolic input the steady state error  $e_{ss}$  is

$$e_{\rm ss} = \infty$$
, for type 0 and type 1 systems

$$e_{\rm ss} = \frac{1}{K}$$
, for type 2 systems

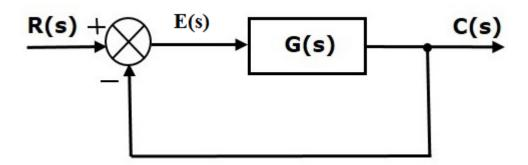
$$e_{\rm ss} = 0$$
, for type 3 or higher systems





• The deviation of the output of control system from desired response during steady state is known as steady state error. It is represented as  $e_{ss}$ 

$$e_{ss} = \lim_{t o \infty} e(t) = \lim_{s o 0} E(s)$$







$$\frac{C(s)}{R(s)} = \frac{G(s)}{1 + G(s)}$$

$$\Rightarrow C(s) = rac{R(s)G(s)}{1+G(s)}$$

$$E(s) = R(s) - C(s)$$

$$\Rightarrow E(s) = rac{R(s)}{1 + G(s)}$$

$$e_{ss} = \lim_{s o 0} rac{sR(s)}{1+G(s)}$$





• The following table shows the steady state errors and the error constants for standard input signals like unit step, unit ramp & unit parabolic signals.

Input signal	Steady state error $\boldsymbol{e_{ss}}$	Error constant
unit step signal	$rac{1}{1+k_p}$	$K_p = \lim_{s  o 0} G(s)$
unit ramp signal	$rac{1}{K_v}$	$K_v = \lim_{s  o 0} s G(s)$
unit parabolic signal	$rac{1}{K_a}$	$K_a = \lim_{s  o 0} s^2 G(s)$

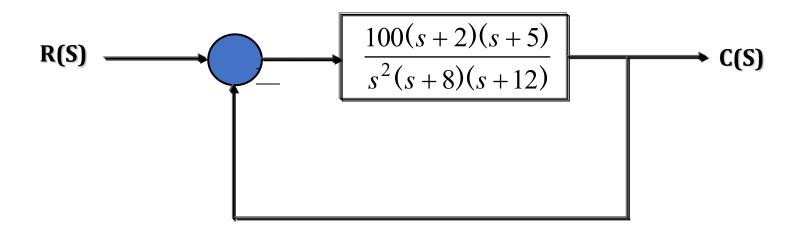
• Where Kp, Kv, Ka are the position error constant, velocity error constant and acceleration error constant respectively.



### **EXAMPLE**



• For the system shown in figure below evaluate the static error constants and find the expected steady state errors for the standard step, ramp and parabolic inputs.





### EXAMPLE



$$G(s) = \frac{100(s+2)(s+5)}{s^2(s+8)(s+12)}$$

$$K_p = \lim_{s \to 0} G(s)$$

$$K_p = \lim_{s \to 0} \left( \frac{100(s+2)(s+5)}{s^2(s+8)(s+12)} \right)$$

$$K_p = \infty$$

$$K_v = \lim_{s \to 0} sG(s)$$

$$K_{v} = \lim_{s \to 0} \left( \frac{100s(s+2)(s+5)}{s^{2}(s+8)(s+12)} \right)$$

$$K_a = \lim_{s \to 0} s^2 G(s)$$

$$K_a = \lim_{s \to 0} \left( \frac{100s^2(s+2)(s+5)}{s^2(s+8)(s+12)} \right)$$

$$K_a = \left(\frac{100(0+2)(0+5)}{(0+8)(0+12)}\right) = 10.4$$



### **EXAMPLE**



$$K_p = \infty$$

$$K_v = \infty$$

$$K_a = 10.4$$

$$e_{\rm ss} = \frac{1}{1 + K_p} = 0$$

$$e_{\rm ss} = \frac{1}{K_v} = 0$$

$$e_{\rm ss} = \frac{1}{K_a} = 0.09$$



# **SUMMARY**



\_

	Step Input $r(t) = 1$	Ramp Input $r(t) = t$	Acceleration Input $r(t) = \frac{1}{2}t^2$
Type 0 system	$\frac{1}{1+K}$	$\infty$	$\infty$
Type 1 system	0	$\frac{1}{K}$	$\infty$
Type 2 system	0	0	$\frac{1}{K}$





## **SUMMARY**

