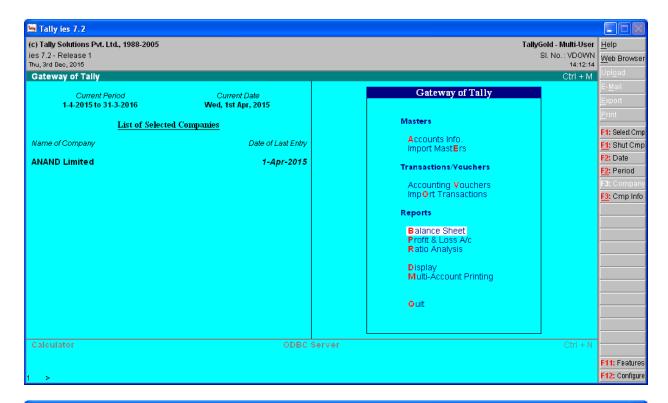
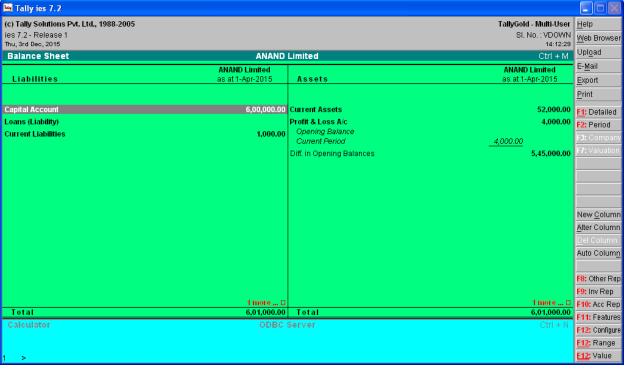
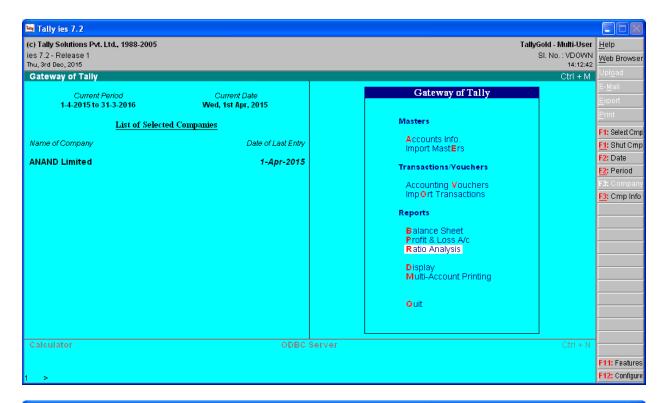


Tally ies 7.2				
(c) Tally Solutions Pvt. Ltd., 1988-2005 les 7.2 - Release 1 Thu, 3rd Dec, 2015			TallyGold - Multi-User SI. No. : VDOWN 14:11:53	<u>H</u> elp <u>W</u> eb Browser
Profit & Loss A/c	ANAND	Ctrl + M	Upl <u>o</u> ad	
	ANAND Limited		ANAND Limited	E- <u>M</u> ail
Particulars	for 1-Apr-2015	Particulars	for 1-Apr-2015	<u>E</u> xport
				<u>P</u> rint
Purchase Accounts	5,000.00	Sales Accounts	6,000.00	F1: Detailed
Direct Expenses	2,000.00	Gross Loss c/o	1,000.00	F2: Period
	7,000.00		7,000.00	F3: Company
Gross Loss b/f	1 000 00	Nett Loss	4,000.00	F7: Valuation
Indirect Expenses	3,000.00		4,000.00	
IIIIII ook Expoliced	5,000100			
				New <u>C</u> olumn
				<u>A</u> lter Column
				<u>D</u> el Column
				Auto Colum <u>r</u>
				F8: Other Rep
				F9: Inv Rep
Total	4,000.00	Total	4,000.00	F10: Acc Rep
Calculator	ODBC	Server	Ctrl + N	F11: Features
				F12: Configure F12: Range
				F12: Range E12: Value
1 >				CIZ. Value







Tally ies 7.2				
(c) Tally Solutions Pvt. Ltd., 1988-2005 les 7.2 - Release 1 Thu, 3rd Dec, 2015			TallyGold - Multi-User SI. No. : VDOWN 14:12:52	<u>H</u> elp <u>W</u> eb Browser
Ratio Analysis	ANAND Limited		Ctrl + M	Upl <u>o</u> ad
	ANAND Limited		ANAND Limited	E- <u>M</u> ail
Principal Groups	for 1-Apr-2015	Principal Ratios	for 1-Apr-2015	Export
				Print
Working Capital (Current Assets-Current Liabilities)	51,000.00 Dr	Current Ratio (Current Assets : Current Liabilities)	52.00 : 1	F2: Period
Cash-in-hand	2,000.00 Cr	Quick Ratio	52.00 : 1	F3: Company
Bank Accounts Bank OD A/c		(Current Assets-Stock-in-hand : Current Liabilities) Debt/Equity Ratio (Loans (Liability) : Capital Account+ Nett Profit)	:1	
Sundry Debtors (due till today) Sundry Creditors (due till today)	1,000.00 Cr	(Leans (Leaniny): Capital Account+Nett Promp Gross Profit % Nett Profit % Operating Cost %	(-)16.67 % (-)66.67 % 166.67 %	
Sales Accounts Purchase Accounts Stock-in-hand Nett Loss	4 000 00 D	Recv. Turnover in days (payment performance of Debtors)	0.00 days	New <u>C</u> olumn
Wkg. Capital Turnover (Sales Accounts / Working Capital) Inventory Turnover	0.12 0.00	Return on Wkg. Capital %	0.67 % 7.84 %	Del Column Auto Colum <u>n</u>
(Sales Accounts / Closing Stock)	0.00	(Net York Norming Supris)		F8: Other Rep F9: Inv Rep F10: Acc Rep
Calculator	ODBC	Server	Ctrl + N	F11: Features F12: Configure F12: Range E12: Value

BUSY SOFTWARE

