

SNS COLLEGE OF TECHNOLOGY

Coimbatore-35 An Autonomous Institution

Accredited by NBA – AICTE and Accredited by NAAC – UGC with 'A++' Grade Approved by AICTE, New Delhi & Affiliated to Anna University, Chennai

DEPARTMENT OF ENGLISH

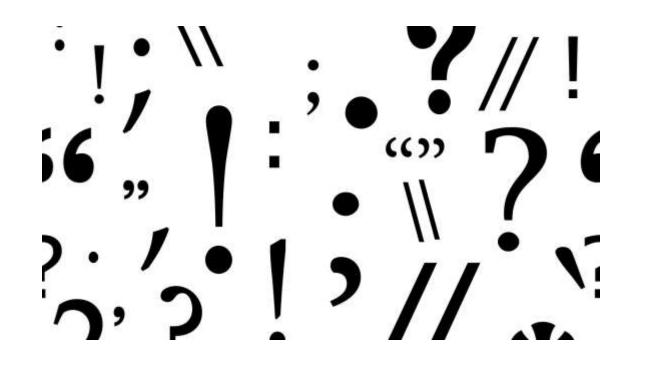
UNIT 1

TOPIC : Punctuation



What is Punctuation?





Punctuation is a set of specific marks or of the text smooth.



symbols that we used to express the meaning of our sentences clearly and to make the flow

Punctuation Marks

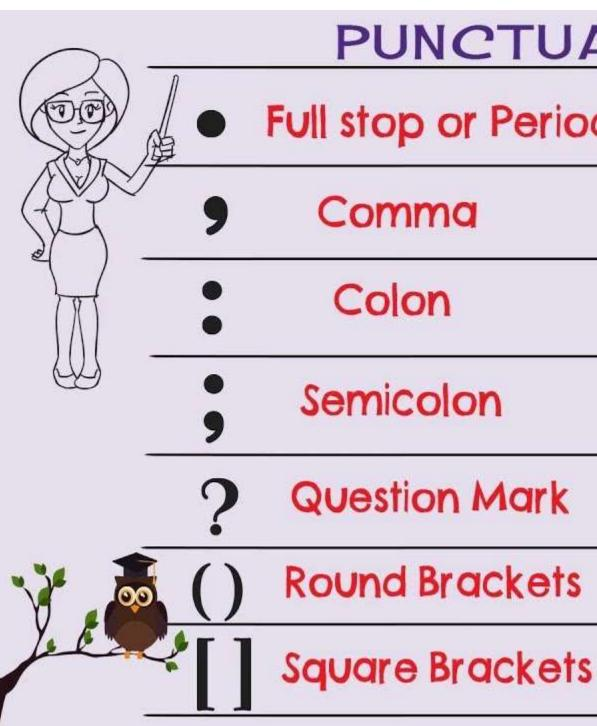














ATIONMARKS	
bd	66 99 Quotation Marks
	A postrophe
	a Ellipsis Points
	a. Exclamation Mark
	Underline
	a-b Hyphen
S	a/b Virgule



This is the most popular punctuation mark because you simply cannot write even a single sentence without using it. So, there are two most common uses of a <u>full stop</u>: to indicate the end of a sentence, or to follow an abbreviation. **For example:**

We feed this cat every evening. Mr. Brown does not agree with these new rules.







Comma (,)

A comma is often used to separate different ideas in a sentence. However, it has many other uses as well, and it is important to remember them as well. Some of the most common comma rules follow.


1) A comma separates two sentences when putting a full stop between them seems to create an unnecessarily long pause.

For example:

□ Mark went by bus, and Allison took a train.

2) Commas separate items in a list. For example: We bought apples, peaches, grapes, and oranges in the fruit market.







Comma rules

3)A comma is used after an introductory word or phrase, such as at the end of the day, however, in contrast, etc. For example: Nevertheless, we managed to get home until sunset.

4) If you have a tag question at the end of your sentence, you also need to use a comma to distinguish it from the rest of the sentence. For example:

You are going to the party this weekend, aren't you?



7/12



Comma rules

5) If you are directly addressing someone, you need a comma. For example: James, what are you doing tomorrow after school?





Question Mark (?)

A <u>question mark</u>, as its name suggests, needs to go at the end of every interrogative sentence instead of a full stop. For example:

How old are you? Do you remember what I told you about yesterday?





Exclamation Mark (!)

An exclamation mark added at the end of a sentence shows emphasis. Depending on the meaning of the sentence, it can indicate anger, happiness, excitement, or any other strong emotion. For example: Leave me alone! I'm so happy to see you! I can't wait to go to Paris!





As their suggests, name marks indicate direct quotations. You can also use them to show that a word or a phrase is being used ironically, or for titles of articles, book chapters, episodes of a TV-show, etc For example: "You'll never believe what happened last night," Jerry said.

In his article "How To Succeed in Everything You Do", Mary Smith gives her readers three valuable pieces of advice.



- quotation



Apostrophe (')

An apostrophe has two very important uses. Firstly, it can be used in contractions in place of omitted letters. Secondly, it can show possession.

For example:

You don't have to go to the supermarket if you don't want to. We need to invite both of Sally's sisters to the party.





Hyphen (-)

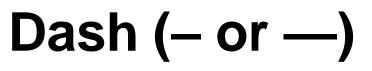
Even though it looks very similar to a dash, a hyphen has very different uses. It's most commonly used to create compound words.

- For example:
- He is a very self-confident person.
- Due to various factors, Susan decided to work part-time this summer.



13/12





There are two different dashes, the <u>en dash</u> and the <u>em dash</u>, the first being slightly shorter than the second one. The en dash is usually used to show a connection between two things, as well as a range of numbers, years, pages, etc. For example:

London – Paris flight takes about 1 hour and 15 minutes. For tomorrow's lesson, I need to read pages 45–78 of the textbook.





Dash (– or ––)

The em dash can replace a comma, a colon, or parenthesis. You can also use it to put emphasis on the ending of your sentence. For example:

This year, Mark has traveled to quite a few countries—Poland, Germany, Lithuania, Georgia, and Greece. Her answer was loud and clear—No!





Colon (:)

A colon is a punctuation mark you will come across very often in different circumstances. It can introduce an example, a list, an explanation, or a quotation. Or, you can also use it to emphasize a certain point.

For example:

There are two things you can do: continue being miserable or move on with your life. There's only one person in the world who can tell you what you should do: you.





Semicolon (;)

A semicolon is a punctuation mark that creates a longer pause than a comma but a shorter pause than a full stop. So, it can be used to create a pause between two independent clauses that are still closely related to each other. For example:

My mother is a doctor; my father is an accountant.



17/12



Parentheses ()

In most cases, you will see additional information in parentheses. Usually, it can be omitted without creating any confusion for the reader.

For example:

My young daughters (aged 5 and 7) just love playing with our neighbors' dogs.





Brackets []

Brackets are, in a way, similar to parentheses. However, they are mostly used in academic writing and when presenting quotes. For instance, the writer can add extra information or fix mistakes in brackets, without changing the original quotation.

For example:

The witness said, "I could hear him [the policeman] but I couldn't see him".





Ellipsis (...)

An ellipsis creates an intriguing and mysterious atmosphere in the text. In addition, it can be used to show that some letters or even words are omitted.

- For example:
- So... what happened next?
- She was smart, funny and pretty but... something still felt wrong.





Slash (/)

You might need to write a fraction a measurement, or to suggest alternatives in your text. These are just three of the instances where you will have to use a slash.

For example:

For this recipe, you will need 1/2 glass of water and 3/4 glass of flour.

The car was going as fast as 120 km/h. You need to press the On/Off button.





References

https://media.istockphoto.com/vectors/smart-people-reading-books-flat-illustration-men-andwomen-immersed-vector-id1196089837 https://www.englishclub.com/reading/what.htm https://www.clipartmax.com/middle/m2i8m2N4m2b1d3Z5_interesting-information-smiley-facereading-a-book/ https://i.pinimg.com/originals/4e/e4/eb/4ee4eb2534663b855146d9957c45a638.png https://playtolearnpreschool.us/comprehension-strategies-during-reading/ https://i.pinimg.com/originals/fb/49/99/fb49996d6e44d7174c8efe6813429eb7.jpg https://web2.uvcs.uvic.ca/courses/elc/studyzone/490/reading/stress3-reading.htm https://playtolearnpreschool.us/wp-content/uploads/2014/03/after1-574x1024.png



Thank You