

SNS COLLEGE OF TECHNOLOGY



Coimbatore - 35

An Autonomous Institution

Accredited by NBA – AICTE and Accredited by NAAC – UGC with 'A+' Grade Approved by AICTE, New Delhi & Affiliated to Anna University, Chennai

DEPARTMENT OF ELECTRONICS AND COMMUNICATION ENGINEERING

19ECT311 / Wireless Communication

III ECE/ VI SEMESTER

Unit II - MOBILE RADIO PROPAGATION

Topic 3: REFLECTION – TWO RAY MODEL



Introduction

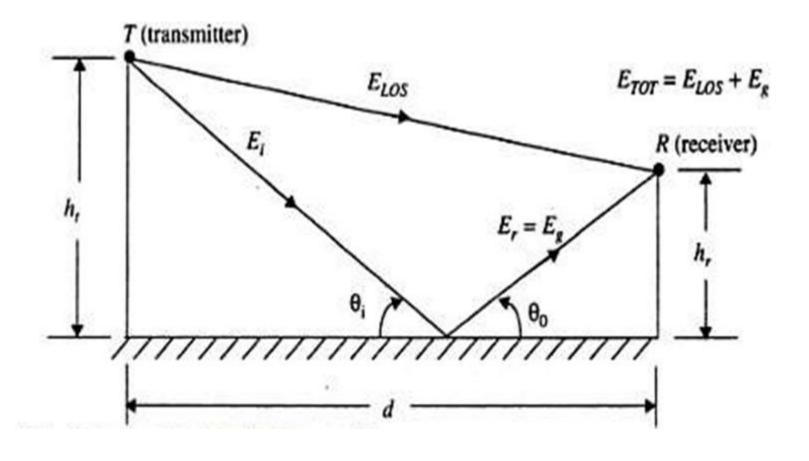


- Free space propagation model is in accurate in many if the cases when used alone
- Ground reflection model or Two ray model is designed for both LOS and Reflected rays
- This model is accurate for predicting the large scale signal strength over distance of several Kilometers
- The earth is assumed to be FLAT



Two ray model







E field – free Space



E Field in Free space Propagation is

$$E(d,t) = E_0 \frac{d_0}{d} \cos\left(2\pi f_c \left(t - \frac{d}{c}\right)\right)$$

Where,

 E_{o}

- Free Space E Field

 d_{o}

- Reference Distance

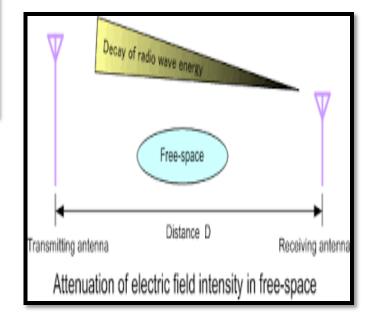
Considering,

ht

- Transmitting antenna height

hr

- Receiving antenna height





E field- LOS path



E Field in Line of Sight path is

$$E_{LOS}(d',t) = \frac{E_0 d_0}{d'} \cos \left(\omega_c \left(t - \frac{d'}{c} \right) \right)$$

Where,

d'

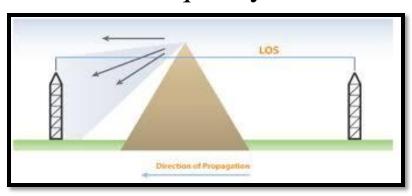
- Separation distance in the ground

C

- Speed of light in vacuum

ἀc

- Carrier frequency



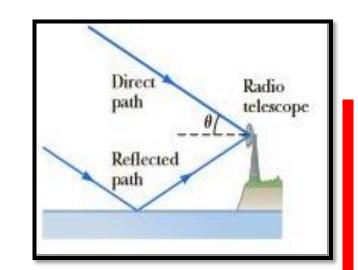


E field- reflected path



E Field in reflected path is

$$E_g(d'',t) = \Gamma \frac{E_0 d_0}{d'''} \cos \left(\omega_c \left(t - \frac{d''}{c} \right) \right)$$



Where,

d"

- Separation distance in the reflected path

 \mathbf{C}

- Speed of light in vacuum

ἀc

- Carrier frequency

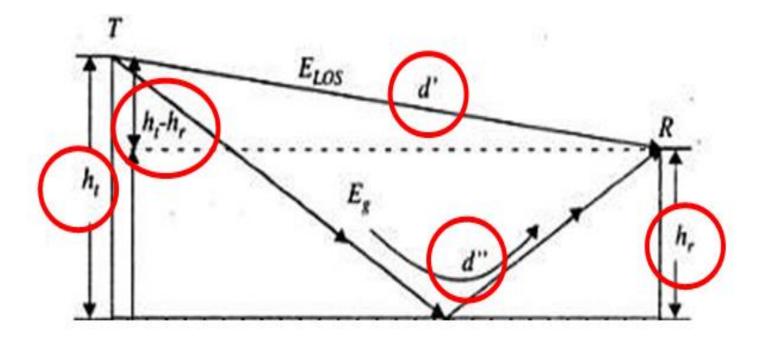
Ί

- Reflection coefficient



Two paths








ACTIVITY





• Recall the incident happened during last birthday for those who wear red colour wardrobe.



Total Electric field



E Field in total by considering LOS and reflected path is

$$E_{TOT}(d, t) = \frac{E_0 d_0}{d'} \cos\left(\omega_c \left(t - \frac{d'}{c}\right)\right) + (-1) \frac{E_0 d_0}{d''} \cos\left(\omega_c \left(t - \frac{d''}{c}\right)\right)$$

$$\Gamma_{\perp} = -1$$

Where,

d - Distance in the ground

C - Speed of light in vacuum

ἀc - Carrier frequency

do - reference point

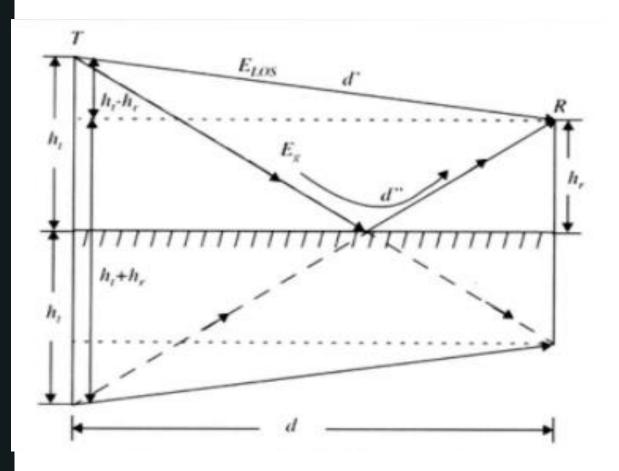
d' - Separation distance in the ground

d'' - Separation distance in the reflected path



Method of images





$$\Delta abc$$

$$bc = d''$$

$$d'' = \sqrt{(h_t + h_r)^{\frac{1}{2}} + d^2}$$

$$\Delta a'b'c'$$

$$bc' = d'$$

$$d' = \sqrt{(h_t - h_r)^2 + d^2}$$



Method of images



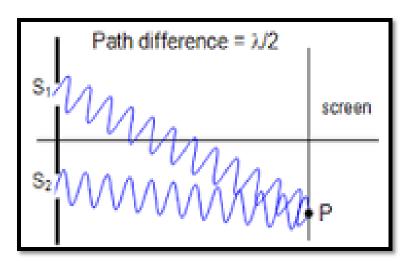
Path difference Δ is

$$\Delta = d'' - d' = \sqrt{(h_t + h_r)^2 + d^2} - \sqrt{(h_t - h_r)^2 + d^2}$$

• When T-R Separation is very large compared to $h_t + h_r$ the equation can be simplified by using Taylor's series

approximation

$$\Delta = d'' - d' \approx \frac{2h_t h_r}{d}$$





Method of images

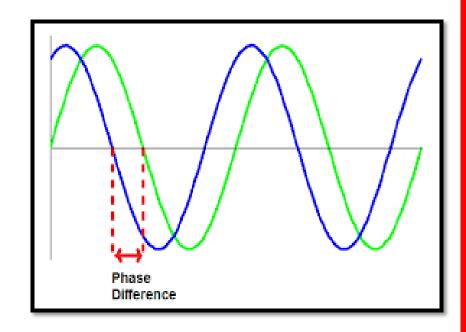


• Once the path difference is known,

The **Phase Difference** between the two E Field Components and **Time Delay** between the arrival of the two components can be computed

$$\theta_{\Delta} = \frac{2\pi\Delta}{\lambda} = \frac{\Delta\omega_c}{c}$$

$$\tau_d = \frac{\Delta}{c} = \frac{\theta_{\Delta}}{2\pi f_c}$$





LOS Vs Reflected path



- When "d" becomes larger and larger the differences between the d' and d" becomes very small.
- In this case the amplitude levels of both LOS and Reflected Rays are virtually identical.

$$\left|\frac{E_0 d_0}{d}\right| = \left|\frac{E_0 d_0}{d'}\right| = \left|\frac{E_0 d_0}{d''}\right|$$

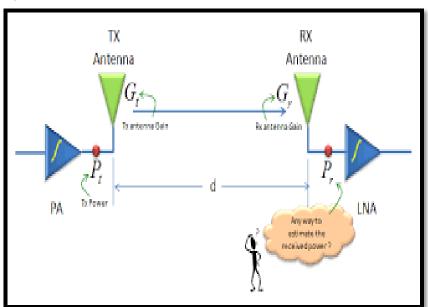


Received Power, Path Loss



• Received power at the distance d from the transmitter for the two ray model is given by:

$$P_r = P_t G_t G_r \frac{h_t^2 h_r^2}{d^4}$$



• The **Path Loss** is Defined as:

$$PL(dB) = 40\log d - (10\log G_1 + 10\log G_2 + 20\log h_1 + 20\log h_2)$$



Assessment



- 1. What does path loss exponent indicates?
- a) Rate at which path loss decreases with distance
- b) Rate at which path loss increases with distance



- d) Rate at which path loss increases with power density
- 2. Difference between the direct path and the diffracted path is called ______
- a) Average loss
- b) Radio path loss
- c) Excess path loss
- d) Wavelength

