

SNS COLLEGE OF TECHNOLOGY



Coimbatore - 35

An Autonomous Institution

Accredited by NBA – AICTE and Accredited by NAAC – UGC with 'A+' Grade Approved by AICTE, New Delhi & Affiliated to Anna University, Chennai

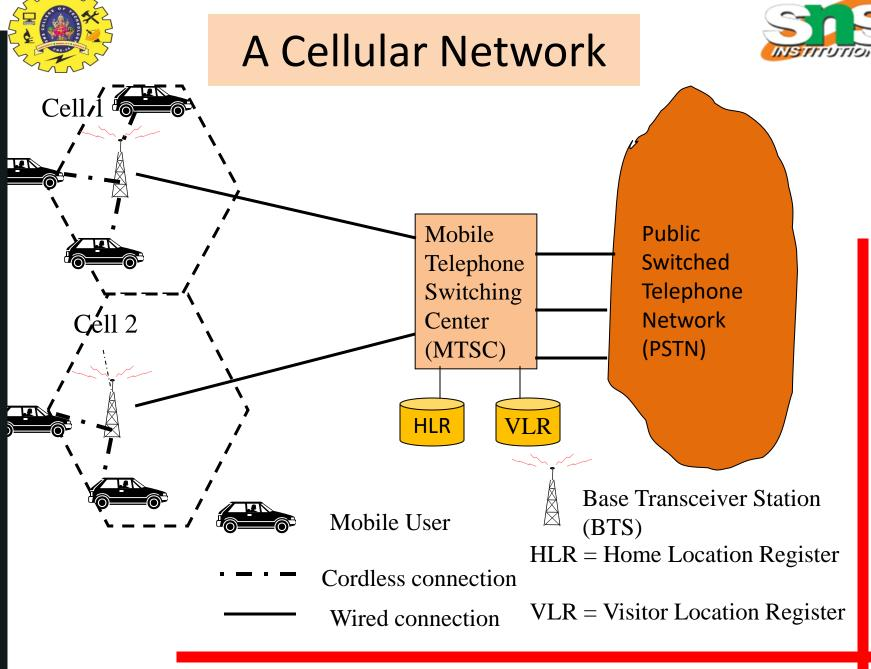
DEPARTMENT OF ELECTRONICS AND COMMUNICATION ENGINEERING

19ECT311 / Wireless Communication

III ECE/ VI SEMESTER

Unit I -FUNDAMENTALS OF WIRELESS COMMUNICATION

Topic 3,4: Cellular concepts, Frequency reuse





Principles of Cellular Networks

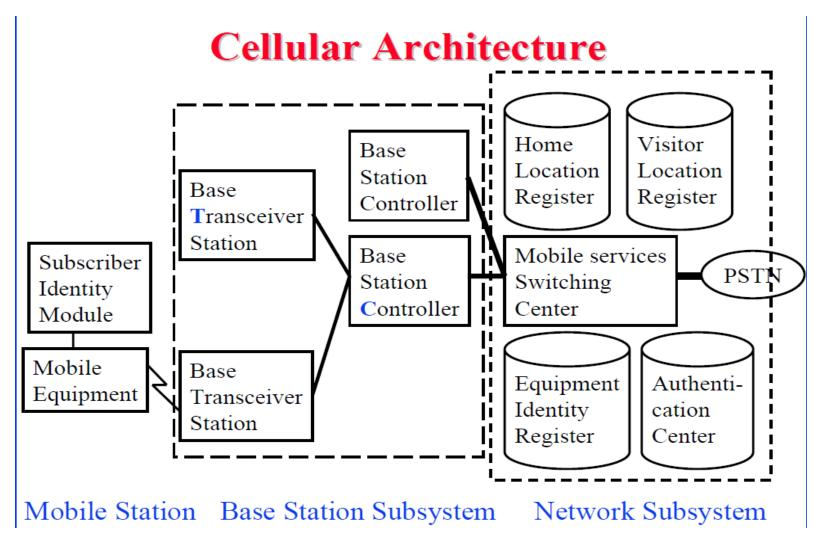


- Underlying technology for mobile phones, personal communication systems, wireless networking etc
- Developed for mobile radio telephon
 - Replace high potential potential
 - Typical support for 25 channover 80km
 - Use lower power, shorter range, more transmitters













Cellular Architecture (Cont)

- Base station controller (BSC) and Base transceiver station (BTS)
- □ One BTS per cell.
- □ One BSC can control multiple BTS.
 - Allocates radio channels among BTSs.
 - Manages call handoffs between BTSs.
 - Controls handset power levels
- Mobile Switching Center (MSC) connects to PSTN and switches calls between BSCs. Provides mobile registration, location, authentication. Contains Equipment Identity Register.





Cellular Architecture (Cont)


- Home Location Register (HLR) and Visitor Location Register (VLR) provide call routing and roaming
- VLR+HLR+MSC functions are generally in one equipment
- Equipment Identity Register (EIR) contains a list of all valid mobiles.
- Authentication Center (AuC) stores the secret keys of all SIM cards.
- Each handset has a International Mobile Equipment Identity (IMEI) number.



ACTIVITY



Find the difference between two images












- Multiple low power transmitters
 - 100w or less
- Area divided into cells
 - Each with own antenna
 - Each with own range of frequencies
 - Served by base station
 - Transmitter, receiver, control unit
 - Adjacent cells on different frequencies to avoid crosstalk

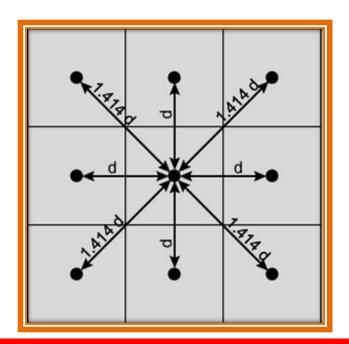




Shape of Cells



- Square
 - Width d cell has four neighbours at distance d and four at distance $\sqrt{2} d$
 - Better if all adjacent antennas equidistant
 - Simplifies choosing and switching to new antenna

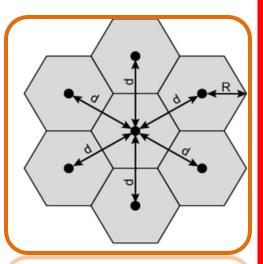




Cellular Geometries



- Hexagon
 - Provides equidistant antennas
 - Radius defined as radius of circum-circle
 - Distance from center to vertex equals length of side
 - Distance between centers of cells radius R is $\sqrt{3}R$
 - Not always precise hexagons
 - Topographical limitations
 - Local signal propagation conditions
 - Location of antennas







• Frequency reusing is the concept of using the same radio frequencies within a given area, that are separated by considerable distance, with minimal interference, to establish communication.

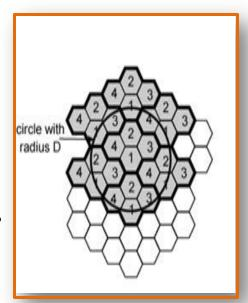
Benefits

- •Allows communications within cell on a given frequency
- •Limits escaping power to adjacent cells
- •Allows re-use of frequencies in nearby cells
- •Uses same frequency for multiple conversations
- •10 to 50 frequencies per cell





- Power of base transceiver controlled
 - Allow communications within cell on given frequency
 - Limit escaping power to adjacent cells
 - Allow re-use of frequencies in nearby cells
 - Use same frequency for multiple conversations
 - -10-50 frequencies per cell
 - N cells all using same number of frequencies
 - K total number of frequencies used in systems
 - Each cell has K/N frequencies
 - Advanced Mobile Phone Service (AMPS)
 K=395, N=7 giving 57 frequencies per cell on average

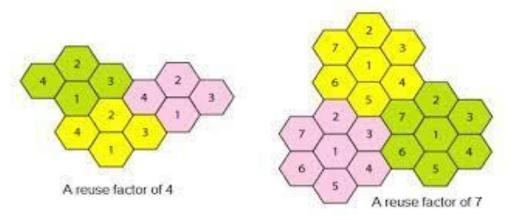


Frequency reuse N=4



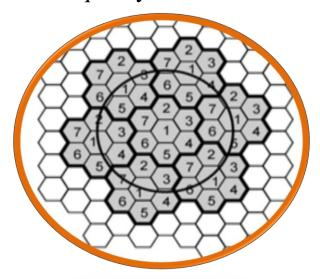
Frequency Reuse Pattern

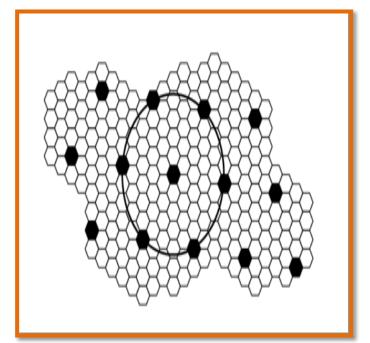




Frequency reuse N=19

Frequency reuse N=7

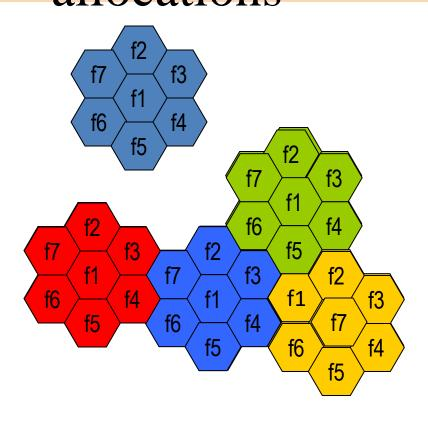






Frequency Reuse using 7 frequencies allocations

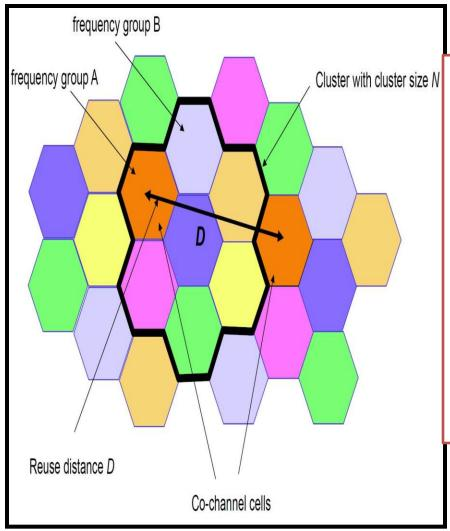




Each cell is generally 4 to 8 miles in diameter with a lower limit around 2 miles.







Reuse Cluster:

Each cell uses totally the different set of channels with the others in the same

Reuse distance: Minimum distance between two cells using same channel

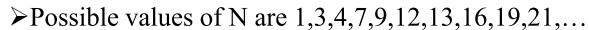
Co-channel interference: Interference for satisfactory signal quality caused by transmissions of co-channel cells



Characterizing Frequency Reuse

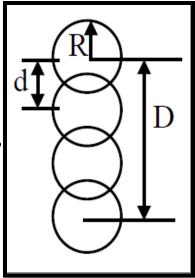


- ➤D=Minimum distance between centers of cells that use the same band of frequencies(Co-Channels)
- >R=Radius of a cell
- \triangleright d = Distance between centers of adjacent cells(d=R $\sqrt{3}$)
- \triangleright N= Number of cells in repetitious pattern(Cluster)
 - ■Reuse factor
 - Each cell in patterns uses unique band of frequencies
- Hexagonal cell pattern, following values of N possible $N=I^2+J^2+(I X j), I,J=0,1,2,3,...$



$$\triangleright D/R = \sqrt{3}N$$

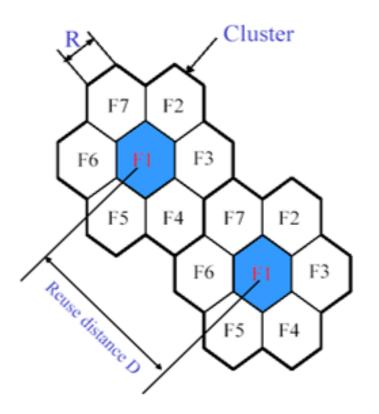
$$> D/d = \sqrt{N}$$







• Cells with the same number have the same set of frequencies



For hexagonal cells, the reuse distance is given by

$$D = \sqrt{3N} \times R$$

where R is cell radius and N is the reuse pattern (the cluster size or the number of cells per cluster)

Reuse factor is

$$\frac{D}{R} = \sqrt{3 \times N}$$





Assessment

- 1.What is Cell?
- 2. What is frequency reuse or frequency

planning?

3. What is hard and soft handoff?

