e exe

SNS COLLEGE OF TECHNOLOGY

(An Autonomous Institution) Coimbatore – 641 035 DEPARTMENT OF MATHEMATICS NORMAL DISTRIBUTION



Normal Distribution: If x is a continuous plandom Variable which follows normal distribution, $f(x) = \frac{1}{6\sqrt{2\pi}} e^{-\frac{1}{2}\left(\frac{x-u}{6}\right)^{Q}}$. Note: $M_{x}(t) = e^{tu + \frac{t^{2} 6^{2}}{2}}$ E(x) = u $Var(x) = 6^{2}$ $SD = \sqrt{Var} = \sqrt{6^{2}} = 6$

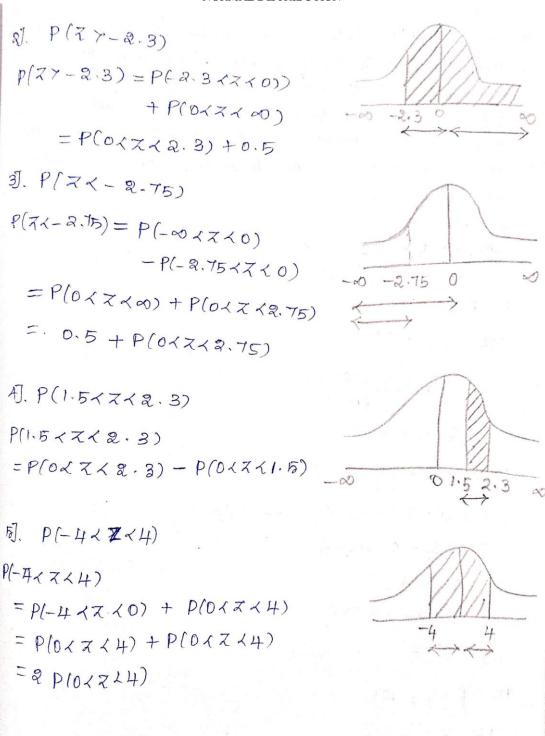
Properties/characteristics of Normal Distofbutte + The wrive is bell shaped and symmetryc about the origin.

+ The curve has a single peak it., Unimodel. + The mean of the normal dischibution lies at the Centre of the wrive. + In Normal dischibution, Mean, medicun & mode are coinside.

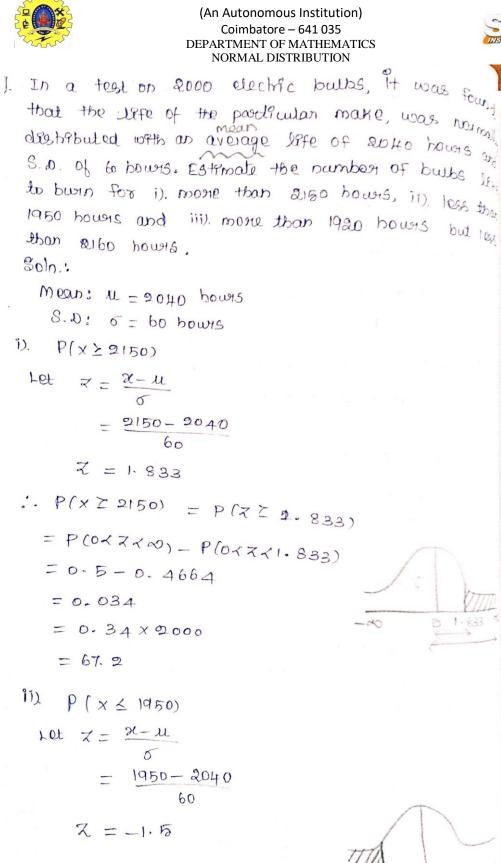


(An Autonomous Institution) Coimbatore – 641 035 DEPARTMENT OF MATHEMATICS NORMAL DISTRIBUTION









cs Scanned with CamScanner

1.5



(An Autonomous Institution) Coimbatore – 641 035 DEPARTMENT OF MATHEMATICS NORMAL DISTRIBUTION



 $p(x \le 1950) = P(7 \le -1.5)$ = P(- @ < Z < 0) - P(-1. 毎 < Z < 0) $= Plo(z \times w) - P(0(z \times 1.5))$ = 0.5 - 0.4332 = 0.067 = 0.067×2000 = 134 iii) More than 1920 hes and 10%s than 2160 hrs. P(1920×× 22160) Let $X = 1920 \Rightarrow z = \frac{1920 - 2040}{2}$ - - 9 60 $X = 2160 \Rightarrow 7 = \frac{2160 - 2040}{60} = 2$ P(1920 x x 2160) = P(-2x x 2) $= & P(o \leq \chi \leq 2)$ = 210.47727 = 0.954 = 0.954 × 2000 1908

5]. In a Normal destribution, 31% of the 9tems are under 45 and 8% are over 64. Find mean & S.D.

0.08 0.31 311 0.19 a=64 2=45

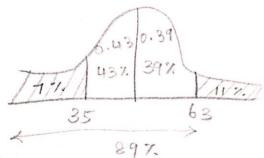


(An Autonomous Institution) Coimbatore – 641 035 DEPARTMENT OF MATHEMATICS NORMAL DISTRIBUTION



Let $x = \frac{x - u}{5}$ when x = 45 $-0.5 = \frac{45 - M}{5}$ 0.19 table value 5 -0.55 = 45 - M u = 0.55 = 45 y(0)Solving (1) and (2), -1.95 = -19 5 = -19 5 = -19 5 = -19 5 = 10Subs. 5 = 10 PD (1) u = 45 + 0.55 = 45 + 5M = 50

M = 50 3]. In a destropout con exactly pormal 7 % of one frems are under 35 and 89% are under 63. What are the mean & SN of destropout of



$$92 = 64$$

$$(-4) = -64 - 12$$

$$0.42 + able value
$$1.416 = 64 - 24$$

$$1.416 = 64$$

$$1.416 = 64$$

$$1.416 = 64$$

$$1.416 = 64$$$$



(An Autonomous Institution) Coimbatore – 641 035 DEPARTMENT OF MATHEMATICS NORMAL DISTRIBUTION



when x = 35 $x = \frac{x - 4}{6}$ $(-1 - 4)^{2} = \frac{35 - 4}{6}$ $(-1 - 4)^{2} = \frac{63 - 4}{6}$ $(-1 - 4)^{2} = \frac{63 - 4}{6$



(An Autonomous Institution) Coimbatore – 641 035 DEPARTMENT OF MATHEMATICS NORMAL DISTRIBUTION



AREA UNDER NORMAL CURVE

TABLE OF AREAS										
$\downarrow Z \rightarrow$	0	(1)	2	3	4	5	6	7	8	9
.0	.0000	.0040	.0080	.0120	.0160	.0199	.0539	.0279	.0319	.0359
.1	.0398	.0438	.0478	.0517	.0557	.0596	.0636	.0675	.0714	.0753
.2	.0793	.0832	.0871	.0910	.0480	.0987	.1026	.1064	.1103	.1141
.3	.1179	.1217	.1255	.1293	.1331	.1368	.1406	.1443	.1480	.1517
.4	.1554	.1591	.1628	.1664	.1700	.1736	.1772	.1808	.1844	.1879
.5	.1915	.1950	1985	.2019	.2054	.2088	.2123	.2157	.2190	.2224
.6	.2257	.2291	.2324	.2357	.2389	.2422	.2454	.2486	.2517	.2549
.7	.2580	.2611	.2642	.2673	.2703	.2734	.2764	.2794	.2823	.2852
.8	.2881	.2910	.2939	.2967	.2995	.3023	.3051	.3078	.3106	.3133
.9	.3159	.3186	.3212	.3238	.3264	.3289	.3315	.3340	.3365	.3389
1.0	.3413	.3438	.3461	.3485	.3508	.3531	.3554	.3577	.3599	.3621
1.1	.3643	.3665	.3686	.3708	.3729	.3749	.3770	.3790	.3810	.3830
1.2	.3849	.3869	.3888	.3907	.3925	.3944	.3962	.3980	.3997	.4015
1.3	.4032	.4049	.4066	.4082	.4099	.4115	.4131	.4147	.4162	.4177
1.4	.4192	.4207	.4222	.4236	.4251	.4265	.4279	.4292	.4306	.4319
					1	at a se		1.8		
1.5	.4332	.4345	.4357	.4370	.4382	.4394	.4406	.4418	.4429	.4441
1.6	.4452	.4463	.4474	.4484	.4495	.4505	.4515	.4525	.4535	.4545
1.7	.4554	.4564	.4573	.4582	.4591	.4599	.4603	.4616	.4625	.4633
1.8	.4641	.4649	.4656	.4664	.4671	.4678	.4686	.4693	.4699	.4706
1.9	.4713	.4719	.4726	.4732	.4738	.4744	.4750	.4756	.4761	.4767
2.0	.4772	.4778	.4783	.4788	.4793	.4798	.4803	.4808	.4812	.4817
2.1	.4821	.4826	.4830	.4834	.4838	.4842	.4846	.4850	.4854	.4857
2.2	.4861	.4864	.4868	.4871	.4875	.4879	.4881	.4884	.4887	.4890
2.3	.4893	.4896	.4898	.4901	.4904	.4995	.4900	.4911	.4913	.4916
2.4	.4918	.4920	.4922	.4925	.4927	.4929	.4931	.4932	.4934	.4936
2.5	.4938	.4940	.4941	.4943	.4945	.4946	.4948	.4959	.4951	.4952
2.6	.4953	.4955	.4956	.4957	.4959	.4960	.4961	.4959	.4951	.4952
2.7	.4965	.4966	.4967	.4958	.4969	.4970	.4971	.4902	.4903	.4952
2.8	.4974	.4975	.4976	.4977	.4977	.4978	.4979	.4972	.4973	.4974
2.9	.4981	.4982	.4982	.4983	.4984	.4984	.4985	.4975	.4986	.4986
3.0	.4987	.4987	.4987	4092	1000	4000	•	X.		
- 3.1	.4990	.4991	.4991	.4983	.4988	.4989	.4989	.4989	.4990	.4990
3.2	.4993	.4993	.4991	.4991	.4992	.4992	.4992	.4992	.4993	.4993
3.3	.4995	.4995	.4994	.4994	.4994	.4994	.4994	.4995	.4995	.4995
3.4	.4997	.4997	.4995	.4996	.4996	.4996	.4996	.4996	.4996	.4997
			.477/	.4997	.4997	.4997	.4997	.4997	.4997	.4998
3.5	.4998	.4998	.4998	.4998	.4998	.4998	.4998	.4998	.4998	.4998
3.6	.4998	.4998	.4999	.4999	.4999	.4999	.4999	.4999	.4999	.4999
3.7	.4999	.4999	.4999	.4999	.4999	.4999	.4999	.4999	.4999	.4999
3.8	.4999	.4999	.4999	.4999	.4999	.4999	.4999	.4999	.4999	.4999
3.9	.5000	.5000	.5000	.5000	.5000	.5000	.5000	.5000	.5000	.5000