

SNS COLLEGE OF ENGINEERING



Kurumbapalayam (Po), Coimbatore – 641 107

An Autonomous Institution

Accredited by NBA – AICTE and Accredited by NAAC – UGC with 'A' Grade Approved by AICTE, New Delhi & Affiliated to Anna University, Chennai

DEPARTMENT OF ELECTRICAL AND ELECTRONICS ENGINEERING

COURSE NAME: 19EE101 BASIC ELECTRICAL AND ELECTRONICS ENGINEERING

I YEAR /II SEMESTER MECH

Unit 2 – ELECTRICAL MACHINES

Voltage Equation & Characteristics of DC Generator

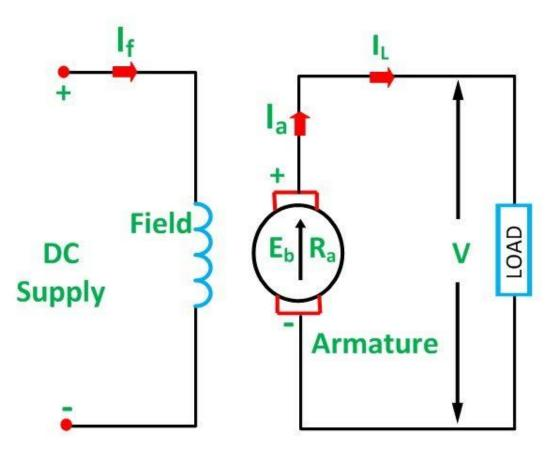






GENERAL REPRESENTATION OF DC GENERATOR





Field Winding – Electromagnet

I_f- Field current

Armature Winding - Motor shape

Ia- Armature current

IL- Load Current



Circuit Glob V-Voltage across the load





TYPES OF DC GENERATOR



Self Excited DC Generator

DC Generator

Separately Excited DC Generator

DC Shunt Generator

DC Series Generator

DC Compound Generator







SEPERATELY EXCITED DC GENERATOR



 $I_a = I_L$ where I_a is the armature current and I_L is the line current.

Terminal voltage is given as

$$V = E_g - I_a R_a \dots (1)$$

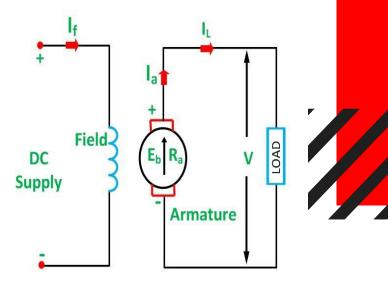
If the contact brush drop is known, then the equation (1) is written as

$$V = E_g - I_a R_a - 2v_b \dots (2)$$

• The power developed is given by the equation shown below

Power developed =
$$E_g I_a \dots (3)$$

Power output =
$$VI_L = VI_a \dots (4)$$

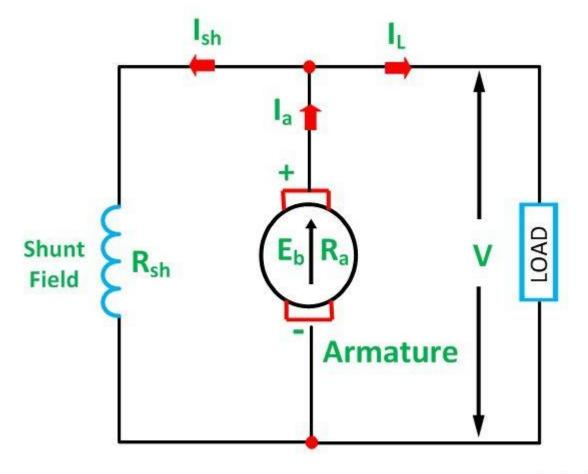






SELF EXCITED DC GENERATOR





Field winding is self excited



Circuit Globe





ASSESSMENT 1



1. Classify the types of DC Generators





SHUNT GENERATOR



$$I_{sh} = \frac{V}{R_{sh}}$$

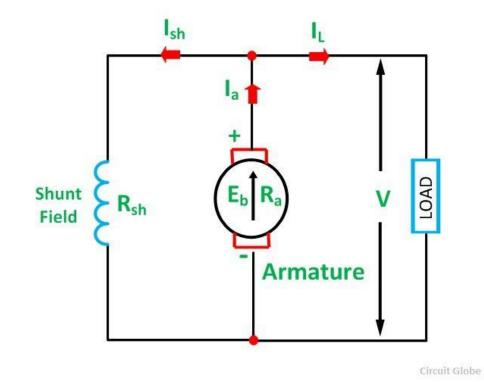
$$I_a = I_L + I_{sh}$$

$$V = E_g - I_a R_a$$

$$V = E_g - I_a R_a - 2v_b$$

Power developed = E_gI_a

Power output = VI_L









SERIES GENERATOR



$$I_{se} = I_{L} = I_{a}$$

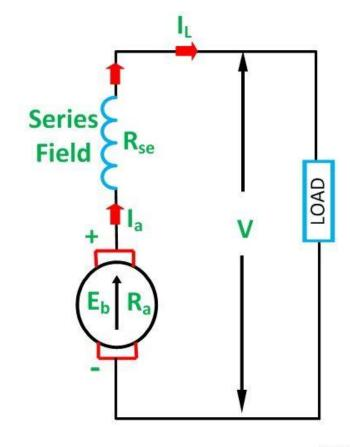
$$V = E_g - I_a R_a - I_{se} R_{se}$$

$$V = E_g - I_a (R_a + R_{se})$$

$$V = E_g - I_a (R_a + R_{se}) - 2V_b$$

Power developed = E_gI_a

Power output = $VI_L = VI_a$





Circuit Globe

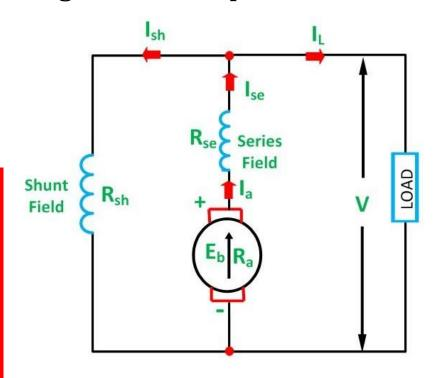


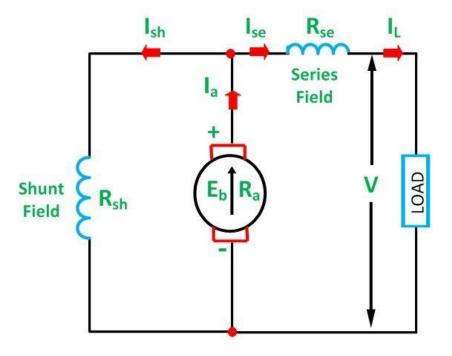


COMPOUND GENERATOR



Long Shunt Compound Wound Generator







Short Shunt Compound Wound Generator

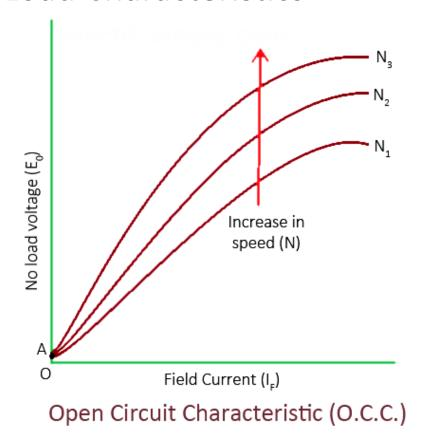


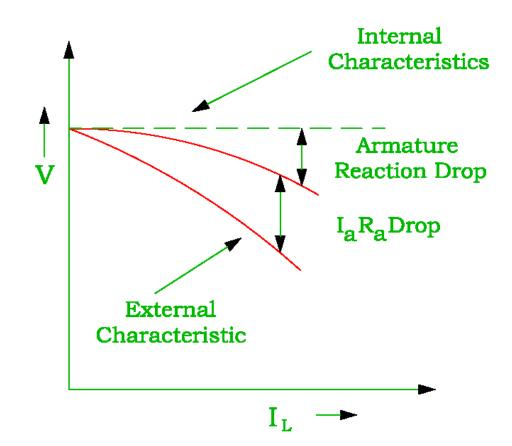


Characteristics of DC Generator



- Open Circuit Characteristics
- Load Characteristics











Assessment 2



1. Write the Voltage equation of DC Series Generator.









REFERENCES



- 1. Bhattacharya. S.K, "Basic Electrical and Electronics Engineering", Pearson Education, (2017)
- 2. Muthu Subramanian R, Salivahanan S," Basic Electrical and Electronics Engineering", Tata McGraw Hill Publishers, (2009)
- 3. V.Mittle" Basic Electrical Engineering", Tata McGraw Hill Publishers, (2017)
- 4. Nagrath. I.J, "Electronics: Analog and Digital", Prentice Hall India Pvt. Ltd., (2013)

THANK YOU

