SNS COLLEGE OF ENGINEERING

Kurumbapalayam (Po), Coimbatore - 641 107



Accredited by NBA – AICTE and Accredited by NAAC – UGC with 'A' Grade Approved by AICTE, New Delhi & Affiliated to Anna University, Chennai



DEPARTMENT OF COMPUTER SCIENCE AND DESIGN



19IT103 – COMPUTATIONAL THINKING AND PYTHON PROGRAMMING

❖ A readable, dynamic, pleasant, flexible, fast and powerful language

Recap:

- An algorithm is a sequence of non ambiguous instructions for solving a problem in a finite amount of time.
- An input to an algorithm specifies an instance of the problem the algorithm solves.
- Algorithm can be specified in a natural language or a pseudocode; they can also be implemented as computer programs.

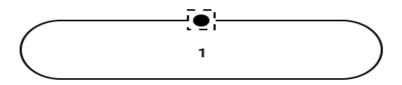
Recap:

- Algorithm design techniques are general approaches to solving problems algorithmically, applicable to a verity of problems from different areas of computing.
- The same problem can often be solved by several algorithms.
- Algorithms operate on data. This makes the issue of data structuring critical for efficient algorithmic problem solving.

- An algorithm is a defined set of step-by-step procedures that provides the correct answer to a particular problem.
- There are some simple strategies for developing algorithms:
 - Iteration
 - Recursion
 - Brute force.
 - Backtracking.
 - Greedy Method (Heuristics)
 - Divide and Conquer.
 - Dynamic Programming.
 - Branch and Bound.

•

1.7.1 Iteration:

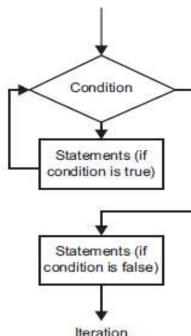


• A sequence that is executed repeatedly so long as a certain condition holds.

• A sequence of statements is executed until a specified condition is true is

called iterations.

- for loop
- while loop



1.7.1 Iteration:

for loop:

- The for-loop sets up a control variable that manages execution of the loop.
- Execution iterates over the items in a sequence (the value of each item is assigned to the control variable at the beginning of each pass through the loop).
- That sequence could, for example, be a list.
- In the following code sample, the variable *word* is used as a control variable.
- At the beginning of each iteration of the loop, it is assigned the next value from the list words from beginning to end.

1.7.1 Iteration:

for loop:

• Syntax of for loop:

FOR(start-value to end-value) DO

Statement

...

ENDFOR

```
a Output

Wikitechy.com

for (a = 1; a < 5; a ++)

{
 printf( "%d", a );
```

1.7.1 Iteration:

• for loop: example 1:

• # This prints out the length of each word in a list of words

```
words = ['my', 'big', 'meal', 'comes', 'mostly', 'bearing', 'doubtful', 'garnishes']
```

for **word** in words:

The following line prints the length of the word print(len(word))

Prints: 2 3 4 5 6 7 8 9

1.7.1 Iteration:

• for loop: example 2:

• if you know exactly how many iterations to execute, a range:

```
for number in range(1, 13):

print(number * 42)
```

Prints out the 42 times table

1.7.1 Iteration:

• for loop: example 3: Print *n* natural numbers

```
BEGIN

GET n

INITIALIZE i=1

FOR (i<=n) DO

PRINT i

i=i+1

ENDFOR
```

END

1.7.1 Iteration:

While loop:

- The while loop executes a block of instructions repeatedly for as long as some condition evaluates to true.
- The value of the condition is only checked at the beginning of each iteration.
- As soon as the condition evaluates to false, the loop ends and execution jumps immediately to the next line following the end of the while block.

1.7.1 Iteration:

While loop:

• Syntax of while loop:

WHILE (condition) DO

Statement

. . .

ENDWHILE

```
output

1 a = 1
2 while a < 10:
3 print (a)
4 a += 2
```

variables

www.penjee.com

1.7.1 Iteration:

While loop: example 1:

• #This program invites the user to guess a number (set in the# age variable). As long as they haven't guessed correctly, the program keeps asking.

```
age = 25
guess = 0
while age != guess:
    # Whereas a == b tests whether a and b are equal, a != b tests whether a and b are not equal
    # The int() function turns the user's input (which is text) into an integer.
    guess = int(input('Guess how old I am> '))
print('You got it right!')
```

1.7.1 Iteration:

While loop: example 2: Print *n* natural numbers :

BEGIN

GET n

INITIALIZE i=1

WHILE(i<=n) DO

PRINT i

i=i+1

ENDWHILE

END

1.7.1 Iteration:

While loop: example 3: To find power of a number :

TASK: To Find Power of a number

READ number

READ Power

Initialize result with number and pow with Power

WHILE pow< Power:

result = result * number

Increase pow by 1


End Loop

PRINT result

End

1.7.2 Recursion:

A function that calls itself is known as recursion.



• Recursion is a process by which a function calls itself repeatedly <u>until some</u> specified condition has been satisfied.

• A physical world example would be to place two parallel mirrors facing each other. Any object in between them would be reflected recursively.

1.7.2 Recursion:

• Python Recursive Function

1.7.2 Recursion:

• Algorithm for factorial of **n** numbers using recursion:

Main function:

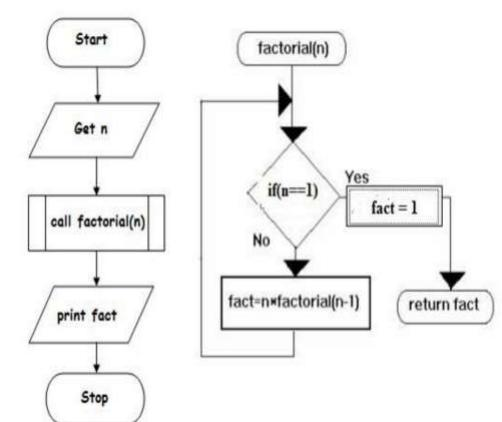
Step1: Start

Step2: Get n

Step3: call factorial(n)

Step4: print fact

Step5: Stop



Sub function factorial(n):

Step1: if(n==1) then fact=1 return **fact**

Step2: else fact=n*factorial(n-1) and return **fact**

1.7.2 Recursion:

• Pseudo code for factorial using recursion:

Main function:

BEGIN

GET n

CALL factorial(n)

PRINT fact

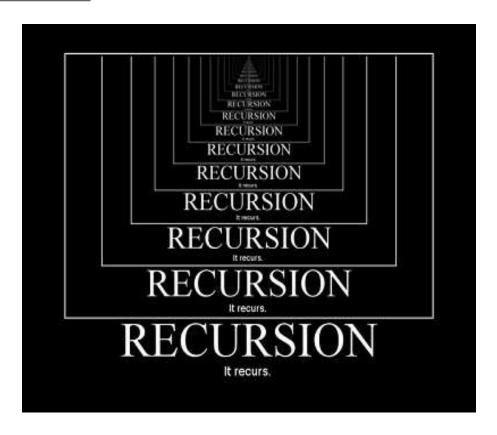
END

Sub function factorial(n):

IF(n==1) THEN
fact=1
RETURN fact

ELSE

RETURN fact=n*factorial(n-1)



1.7.2 Recursion:

```
factorial(3) # 1st call with 3

3 * factorial(2) # 2nd call with 2

3 * 2 * factorial(1) # 3rd call with 1

3 * 2 * 1 # return from 3rd call as number=1

3 * 2 # return from 2nd call

6 # return from 1st call
```

```
x = factorial(3) \leftarrow
                                      3*2 = 6
def factorial(n):
   if n == 1:
                                      is returned
      return 1
   else:
      return n * factorial(n-1)~
def factorial(n):
                                      2*1 = 2
   if n == 1:
                                      is returned
      return 1
   else:
      return n * factorial(n-1)~
def factorial(n):
                                      is returned
   if n == 1:
      return 1
   else:
      return n * factorial(n-1)
```

1.7.2 Recursion:

www.penjee.com



1.7.2 Recursion:

Advantages of Recursion:

- Recursive functions make the code look clean and elegant.
- A complex task can be broken down into simpler sub-problems using recursion.
- Sequence generation is easier with recursion than using some nested iteration.



1.7.2 Recursion:

Disadvantages of Recursion:

- Sometimes the logic behind recursion is hard to follow through.
- Recursive calls are expensive (inefficient) as they take up a lot of memory and time.
- Recursive functions are hard to debug.

Summary:

- Simple strategies for developing algorithms:
 - Iteration
 - Recursion
- Iteration: A sequence that is executed repeatedly so long as a certain condition holds. A sequence of statements is executed until a specified condition is true is called iterations.
 - for loop
 - While loop
- Recursion: A function that calls itself is known as recursion.
- Recursion is a process by which a function calls itself repeatedly until some specified condition has been satisfied.

