

## **SNS COLLEGE OF TECHNOLOGY**



#### **Coimbatore-35**

#### **An Autonomous Institution**

Accredited by NBA – AICTE and Accredited by NAAC – UGC with 'A++' Grade
Approved by AICTE, New Delhi & Affiliated to Anna University,
Chennai

## DEPARTMENT OF ELECTRONICS & COMMUNICATION ENGINEERING

19ECT213- IOT SYSTEM ARCHITECTURE

II ECE / IV SEMESTER

UNIT 4 - CLOUD PLATFORMS FOR IOT

TOPIC 1 –Virtualization Concepts and Cloud Architecture



## VIRTUALIZATION CLOUD CONCEPTS



## WHAT IS VIRTUALIZATION?

Virtualization is a process that allows for more efficient use of physical computer hardware and is the foundation of cloud computing.

Virtualization uses software to create an abstraction layer over computer hardware, enabling the division of a single computer's hardware components—such as processors, memory and storage—into multiple virtual machines (VMs). Each VM runs its own operating system (OS) and behaves like an independent computer, even though it is running on just a portion of the actual underlying computer hardware.

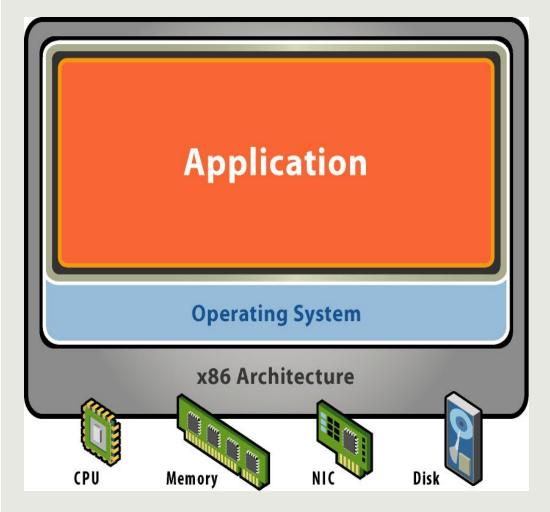








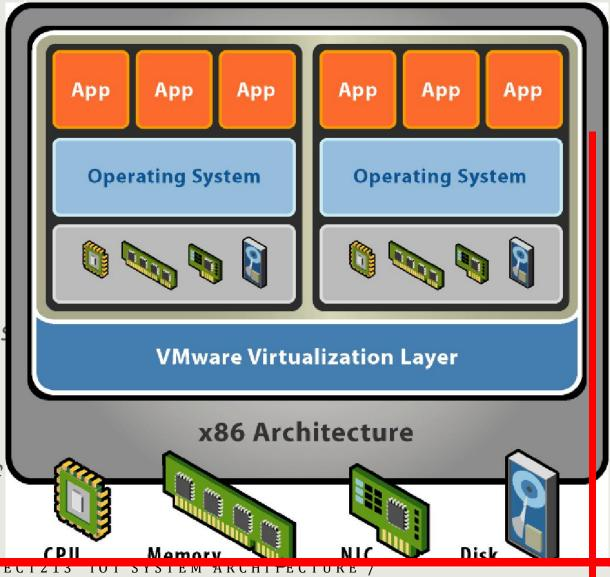
- · Single OS Image per Machine
- Software and Hardware tightly coupled
- Running Multiple applications at same time often creates conflict
- · Inflexible and has a costly infrastructure







- Hardware independence of Operating System and Applications
- Virtual Machines can be provisioned to any system
- Can manage OS and application as a single unit by encapsulating them into virtual Machines
- · Flexible and Efficient utilization of resources







- · A hypervisor is the software layer that coordinates VMs.
- It serves as an interface between the VM and the underlying physical hardware, ensuring that each has access to the physical resources it needs to execute.
- · It also ensures that the VMs don't interfere with each other by impinging on each other's memory space or compute cycles.
- · There are two types of hypervisor:

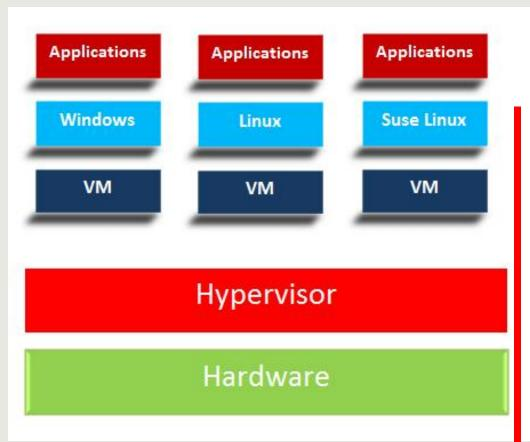
Type 1 Hypervisor: Hosted on top of Bare Metal

Type 2 Hypervisor: Hosted on top of OS



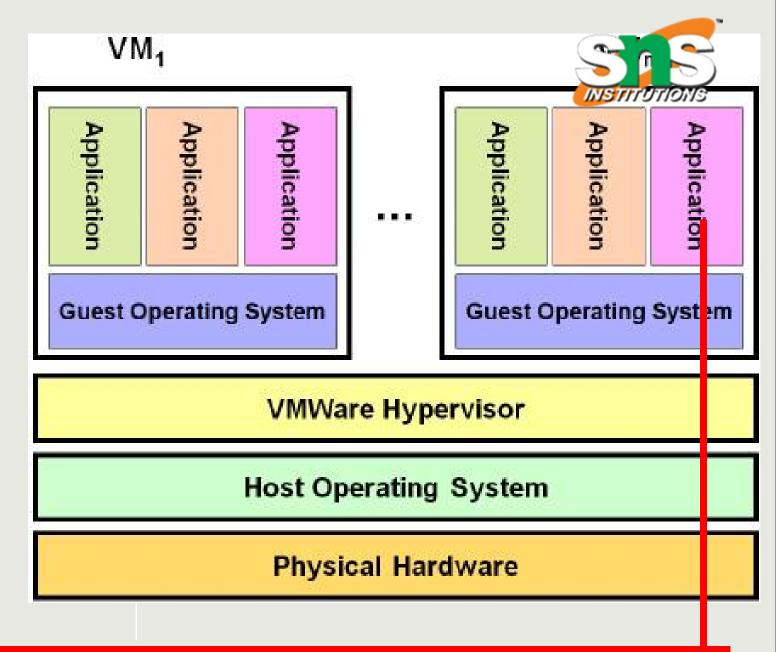
- Hypervisor is established
   directly on top of the
   Hardware so it has direct
   access to hardware resources
- · Doesn't require any base OS
- · They most commonly appear in virtual server scenarios.







Has a Host Operating System Hypervisor runs on top of OS Most commonly used on endpoint devices to run alternative operating systems, they carry a performance overhead because they must use the host OS to access and coordinate the underlying hardware resources...







## BENEFITS OF HYPERVISOR

· Speed

Hypervisors allow virtual machines to be created instantly

· Efficiency

Hypervisors that run several virtual machines on one physical machine's resources also allow for more efficient utilization of one physical server. It is more cost—and energy—efficient to run several virtual machines on one physical machine than to run multiple underutilized physical machines for the same task





## · Flexibility

Bare-metal hypervisors allow operating systems and their associated applications to run on a variety of hardware types because the hypervisor separates the OS from the underlying hardware, so the software no longer relies on specific hardware devices or drivers.

## · Portability

Since virtual machines are independent from the physical machine, they are portable.



## TYPES OF VIRTUALIZATION



Software Virtualization

Memory Virtualization

Storage Virtualization

Network Virtualization

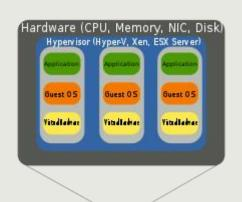
Data Virtualization

Desktop Virtualization





- · Also known as server virtualization
- · When the virtual machine software or virtual machine manager (VMM) is directly installed on the hardware system is known as hardware virtualization.
- The hardware resource allotment is done by the hypervisor.
- The main advantages include increased processing power as a result of maximized hardware utilization.









## SOFTWARE VIRTUALIZATION

- · Software Virtualization involves the creation of an operation of multiple virtual environments on the host machine.
- It creates a computer system complete with hardware that lets the guest operating system to run.
- · For example, it lets you run Android OS on a host machine natively using a Microsoft Windows OS, utilizing the same hardware as the host machine does.






## MEMORY VIRTUALIZATION

- · Physical memory across different servers is aggregated into a single virtualized memory pool. It provides the benefit of an enlarged contiguous working memory.
- You may already be familiar with this, as some operating systems such as Microsoft Windows allows a portion of your storage disk to serve as an extension of your RAM.



## STORAGE VIRTUALIZATION



- · Multiple physical storage devices are grouped together, which then appear as a single storage device.
- This provides various advantages such as homogenization of storage across storage devices of multiple capacity and speeds.
- Partitioning your hard drive into multiple partitions is an example of virtualization.





## NETWORK VIRTUALIZATION

- In network virtualization, multiple sub-networks can be created on the same physical network, which may or may not is authorized to communicate with each other.
- This enables restriction of file movement across networks and enhances security, and allows better monitoring and identification of data usage which lets the network administrator's scale up the network appropriately.
- · It also increases reliability as a disruption in one network doesn't affect other networks, and the diagnosis is easier.
- · Eg: vLAN(Virtual Local Area Network)

# DATA VIDTIALIZATION

DATA VIRTUALIZATION

It lets you easily manipulate data, as the data is presented as an abstract layer completely independent of data structure and database systems. Decreases data input and formatting errors.

Data virtualization tools create a software layer between the applications accessing the data and the systems storing it.

The layer translates an application's data request or query as needed and returns results that can span multiple systems.





## DESKTOP VIRTUALIZATION

- This is perhaps the most common form of virtualization for any regular IT employee.
- The user's desktop is stored on a remote server, allowing the user to access his desktop from any device or location.
- · Employees can work conveniently from the comfort of their home. Since the data transfer takes place over secure protocols, any risk of data theft is minimized



## BENEFITS OF VIRTUALIZATION



## Increase efficiency and productivity

With fewer servers, your IT teams will be able to spend less time maintaining the physical hardware. You'll be able to install, update, and maintain the environment across all the virtual machines on the server instead of going through the laborious and tedious process of applying the updates server-by-server.

## Smoother IT Operations

Virtual networks help IT professionals become efficient and agile at work.

These networks are easy to operate and process faster, reducing the effort and time required to work on them. Before virtual networks were introduced in the digital world, it would take days and weeks for technical workers to maintain and install devices and software on physical servers.





You can easily transfer data from a physical storage to a virtual server, and vice versa. Administrators don't have to waste time digging out hard drives to find data. With a Chahal dedicated server and storage, it's quite easy to locate the required files and transfer them within no time.

## Security

During the process of virtualization security is one of the important concerns

The security can be provided with the help of firewalls, which will help to

prevent unauthorized access and will keep the data confidential.



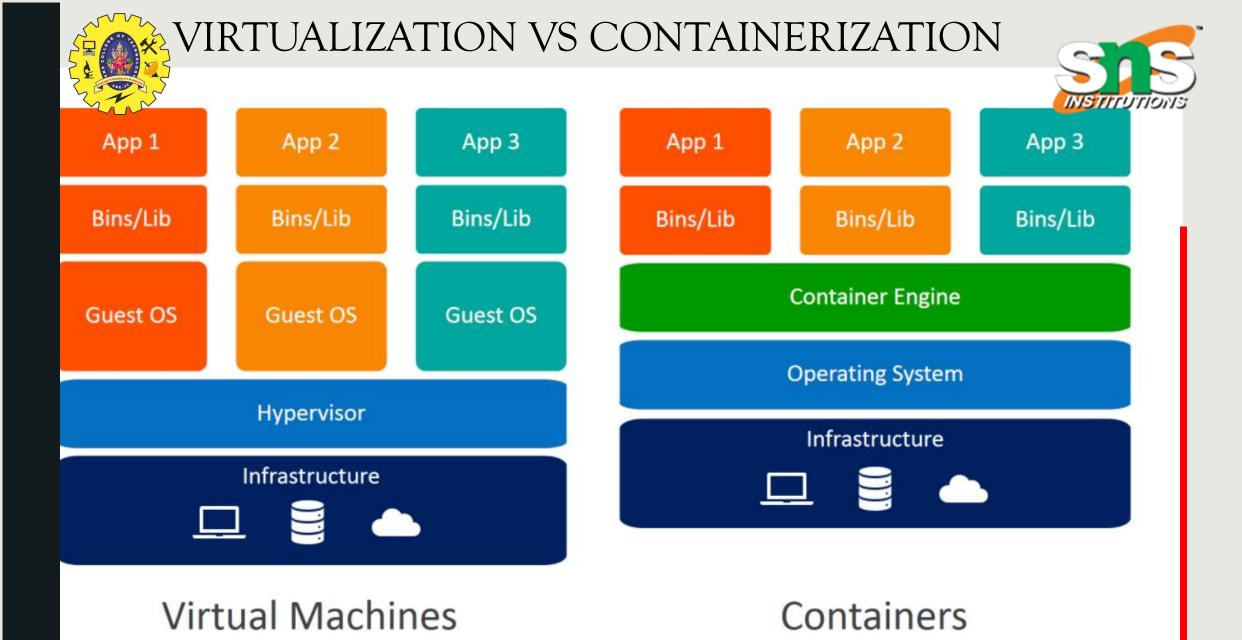


## Protection from System Failures

While performing some task there are chances that the system might crash down at the wrong time. This failure can cause damage to the company but the virtualizations help you to perform the same task in multiple devices at the same time.

#### · Cost-Effective

saves the cost for a physical system such as hardware and servers. It stores all the data in the virtual server, which are quite economical.



BASICS OF TOT/19ECT213 TOT SYSTEM ARCHITECTURE /
DR.R.KANMANI/ECE/SNSCT



## VIRTUALIZATION AND CLOUD COMPUTING

- Cloud computing is the on-demand delivery computing resources over the internet with pay-as-you-go pricing. Instead of buying, owning, and maintaining a physical data center, you can access technology services, such as computing power, storage, and databases, as you need them from a cloud provider.
- · Virtualization technology makes cloud computing possible. Cloud providers set up and maintain their own data centers.
- They create different virtual environments that use the underlying hardware resources. You can then program your system to access these cloud resources by using APIs. Your infrastructure needs can be met as a fully managed service.