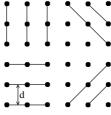




## Miller indices, Interplanar Distance

**MILLER INDICES:** The crystal lattice may be regarded as made up of an infinite set of parallel equidistant planes passing through the lattice points which are known as lattice planes. Miller indices are defined as the reciprocals of the intercepts made by the plane on the three crystallographic axes. In simple terms, the planes passing through lattice points are called '*lattice planes*'.

- For a given lattice, the lattice planes can be chosen in a different number of ways.
- The orientation of planes or faces in a crystal can be described in terms of their intercepts on the three axes. Miller introduced a system to designate a plane in a crystal.
- He introduced a set of three numbers to specify a plane in a crystal.
- This set of three numbers is known as '*Miller Indices*' of the concerned plane.
- Miller indices are set of three possible integers represented as (h, k, l) which is used to designate plane in the crystal, is the reciprocal of the intercept made by the planes on the crystallographic axes.



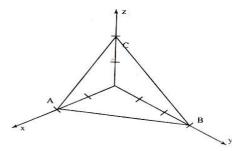
## **Procedure for finding Miller Indices**

**Step 1:** Determine the intercepts of the plane along the axes X,Y and Z in terms of the lattice constants a,b and c.

**Step 2:** Determine the reciprocals of these numbers.

Step 3: Find the least common denominator (*lcd*) and multiply each by this *lcd*.

**Step 4:** The result is written in parenthesis. This is called the `Miller Indices' of the plane in the form (h k l). This is called the `Miller Indices' of the plane in the form (h k l).



Plane ABC has intercepts of 2 units along X-axis, 3 units along Y-axis and 2 units along Z-axis.

## **DETERMINATION OF 'MILLER INDICES'**

**Step 1:** The intercepts are 2, 3 and 2 on the three axes.





**Step 2:** The reciprocals are 1/2, 1/3 and 1/2.

Step 3: The least common denominator is '6'. Multiplying each reciprocal by

lcd, we get 3, 2 and 3.

**Step 4:** Hence Miller indices for the plane ABC is (3 2 3)

## IMPORTANT FEATURES OF MILLER INDICES

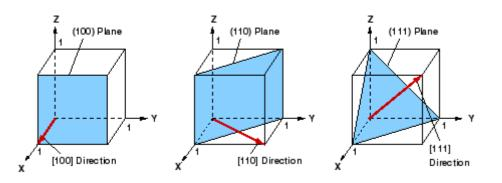
For the cubic crystal especially, the important features of Miller indices are,

 A plane which is parallel to any one of the co-ordinate axes has an intercept of infinity (∞). Therefore the Miller index for that axis is zero; i.e. for an intercept at infinity, the corresponding index is zero.

**EXAMPLE** (100) plane (Plane parallel to Y and Z axes)

- 4
- $\downarrow$  In the above plane, the intercept along X axis is 1 unit.
- 4 The plane is parallel to Y and Z axes. So, the intercepts along X and Z axes are ' $\infty$ '.
- **4** Now the intercepts are  $1, \infty$  and  $\infty$ .
- 4 The reciprocals of the intercepts are = 1/1,  $1/\infty$  and  $1/\infty$ .
- $\blacksquare$  Therefore the Miller indices for the above plane is (1 0 0).

# MILLER INDICES OF SOME IMPORTANT PLANES

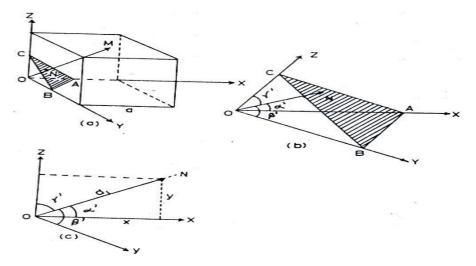


## SEPARATION BETWEEN LATTICE PLANES

- 4 Consider a cubic crystal of side 'a', and a plane ABC.
- This plane belongs to a family of planes whose Miller indices are (h k l) because Miller indices represent a set of planes.
- Let ON =d, be the perpendicular distance of the plane A B C from the origin.







- Let  $\alpha_1$ ,  $\beta_1$  and  $\gamma_1$  (different from the interfacial anglesα,  $\beta$  and $\gamma$ ) be the angles between co- ordinate axes X, Y, Z and ON respectively.
- $\downarrow$  The intercepts of the plane on the three axes are,

$$OA = \frac{a}{h}, OB = \frac{a}{k} \text{ and } OC = \frac{a}{l} \longrightarrow (1)$$

From the figure, we have,

(2) 
$$\cos \alpha^{1} = \frac{d_{1}}{OA}, \cos\beta^{1} = \frac{d_{1}}{OB} \operatorname{and} \cos\gamma^{1} = \frac{d_{1}}{OC} \longrightarrow$$

From the property of direction of cosines,

$$\cos^2 \alpha^1 + \cos^2 \beta^1 + \cos^2 \gamma^1 = 1 \longrightarrow {}^{(3)}$$

Using equation 1 in 2, we get,

$$\cos\alpha^{1} = \frac{d_{1}h}{a}, \cos\beta^{1} = \frac{d_{1}k}{a}, \text{ and } \cos\gamma^{1} = \frac{d_{1}l}{a} \longrightarrow (4)$$

Substituting equation (4) in (3), we get,

$$\begin{pmatrix} d h \\ \frac{1}{a} \end{pmatrix}^{2} + \begin{pmatrix} d k \\ \frac{1}{a} \end{pmatrix}^{2} + \begin{pmatrix} d l \\ \frac{1}{a} \end{pmatrix}^{2} = 1 \qquad \qquad \frac{d^{2}h^{2}}{a^{2}} + \frac{d^{2}k^{2}}{a^{2}} + \frac{d^{2}l^{2}}{a^{2}} = 1$$

$$\frac{d_{1}^{2}}{a^{2}} (h^{2} + k^{2} + l^{2}) = 1 \qquad \qquad \frac{d_{1}^{2}}{a^{2}} (h^{2} + k^{2} + l^{2}) = 1$$

C.Sathyapriya /Assistant professor /Department of Physics/SNSCT

$$\sqrt{h^2 + k^2 + l^2}$$





$$d_1^2 = \frac{a^2}{(h^2 + k^2 + l^2)}$$
  $d_1 = ON = a$  (5)





i.e. the perpendicular distance between the origin and the 1st plane ABC is,

$$d = \frac{a}{\sqrt{h^2 + k^2 + l^2}}$$

- Now, let us consider the next parallel plane.
- Let OM=d<sub>2</sub> be the perpendicular distance of this plane from the origin.
- The intercepts of this plane along the three area are

• 
$$OA' = \frac{2a}{h}, OB' = \frac{2a}{k}, OC' = \frac{2a}{l}$$
  $OM = d_2 = \frac{2a}{\sqrt{h^2 + k^2 + l^2}}$ 





• Therefore, the interplanar spacing between two adjacent parallel planes of Miller indices(h k l ) is given by, NM = OM – ON i.e.interplanar spacing

$$d_2 - d_1 = \frac{a}{\sqrt{h^2 + k^2 + l^2}}$$