

SNS COLLEGE OF TECHNOLOGY



(An Autonomous Institution)
COIMBATORE-35

Accredited by NBA-AICTE and Accredited by NAAC – UGC with A+ Grade Approved by AICTE, New Delhi & Affiliated to Anna University, Chennai

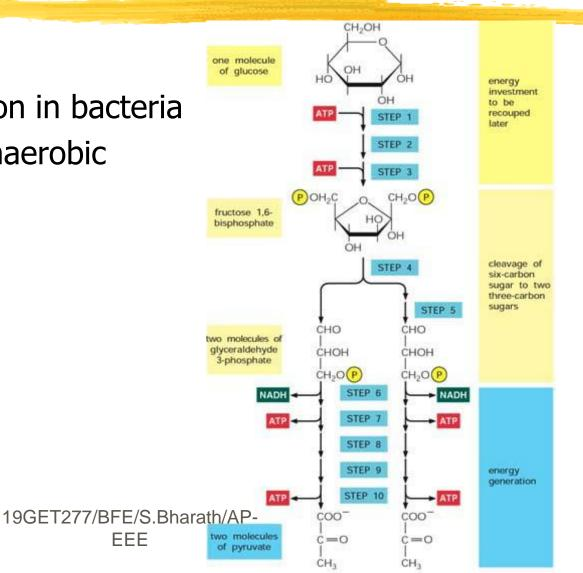
19GET277 / Biology For Engineers IV YEAR / VII SEMESTER UNIT-II: BIODIVERSITY

ECONOMIC IMPORTANCE AND CONTROL OF MICROBES

EEE

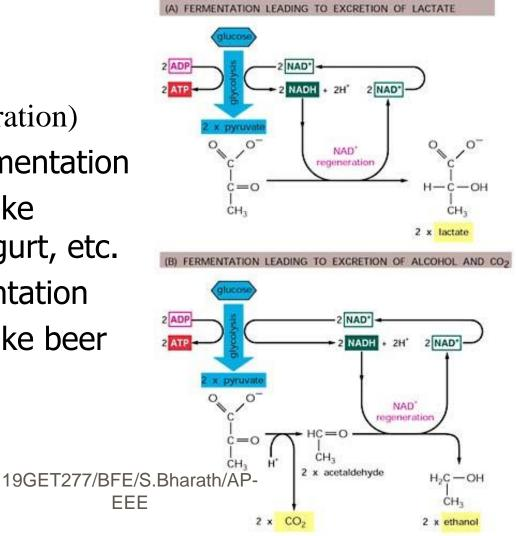
Food Products

- Energy production in bacteria
 - Aerobic or anaerobic



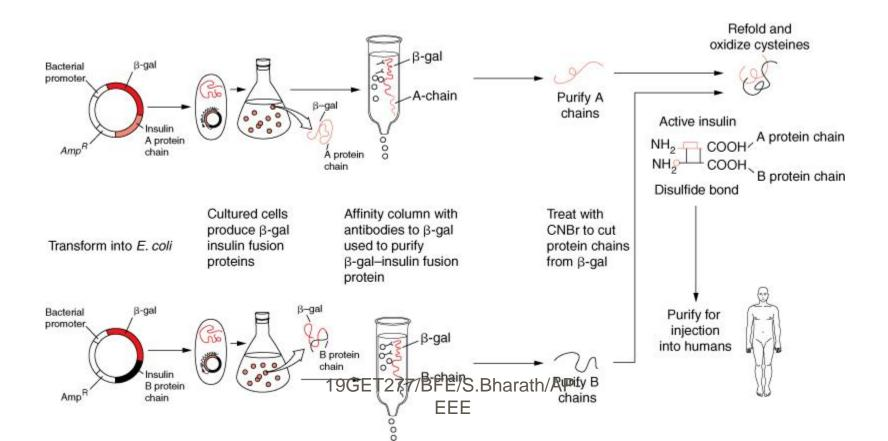
Food Products

- Fermentation(anaerobic respiration)
- Lactic acid fermentation
 - Used to make cheese, yogurt, etc.
- Ethanol fermentation
 - Used to make beer and wine

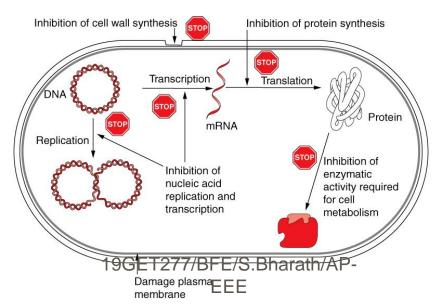


- Field Applications of Recombinant Microorganisms
 - Ice-minus bacteria (remove ice protein producing genes from *P. syringae*)
 - P. fluorescens containing the gene that codes for the bacterial toxin from Bacillus thuringiensis (kills insects) Bt toxin!

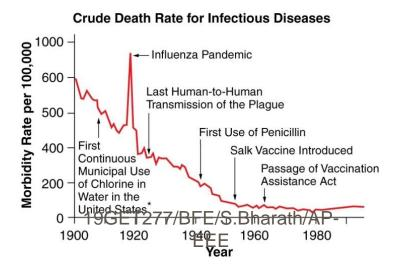
- Therapeutic proteins
 - Recombinant insulin in bacteria



- Using Microbes Against Other Microbes
 - Antibiotics
 - Act in a few key ways
 - Prevent replication
 - Kill directly
 - Damage cell wall or prevent its synthesis



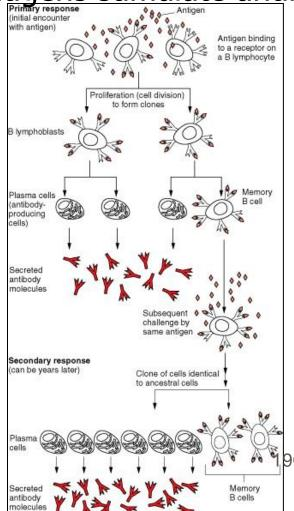
- First was a vaccine against smallpox (cowpox provides immunity)
 - DPT-diphtheria, pertussis, and tetanus
 - MMR –measles, mumps, and rubella
 - OPV- oral polio vaccine (Sabin)

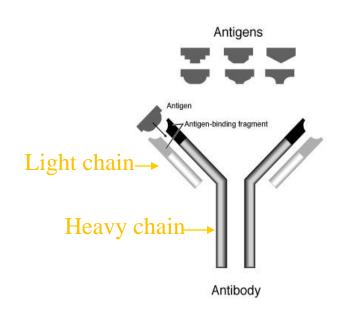


A Primer on Antibodies

- Antigen- foreign substances that stimulate an immune response
- Types of leukocytes or white blood cells
 - B-lymphocytes: antibody-mediated immunity
 - T-lymphocytes: cellular immunity
 - Macrophages: "cell eating" (phagocytosis)

Antigens stimulate antibody production in the immune system



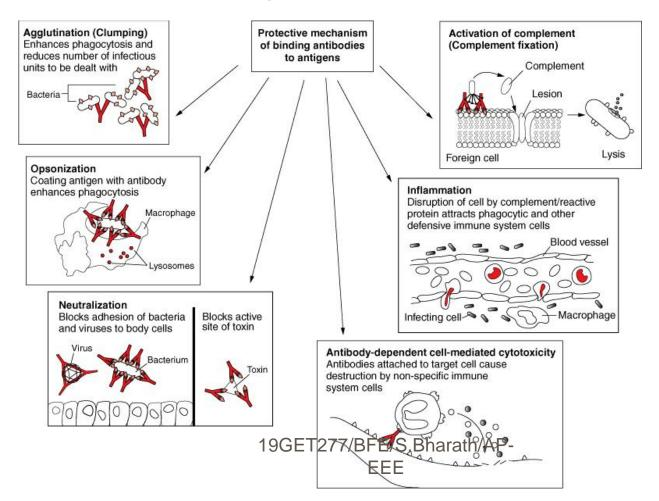


IgA – first line of defense

9GET277/BFE/S.Bharath/AP- n

IgG and IgM – activates macrophages

Mechanism of Antibody Action

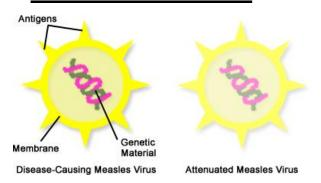


- How are vaccines made?
 - They can be part of a pathogen (e.g. a toxin) or whole organism that is dead or alive but attenuated (doesn't cause disease)
 - Subunit (toxin) or another part of the pathogen
 - Attenuated (doesn't cause disease)
 - Inactivated (killed)
- What about flu vaccines (why do we have to get a shot every year?)

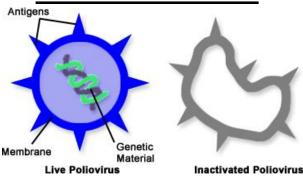
Recombinant Vaccines

Vaccines – provide immunity to infectious microorganisms

Attenuated Vaccine



Inactivated Vaccine



Subunit Vaccine



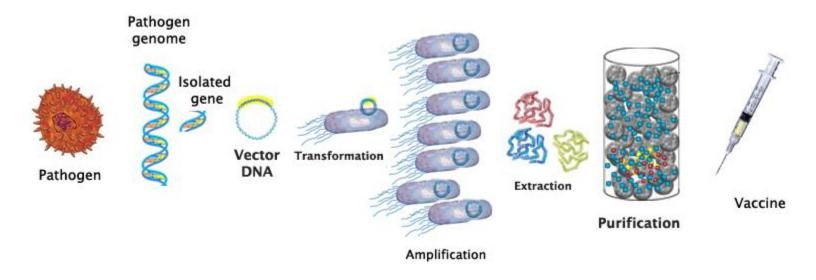
Pathogen



Chemically broken apart to gather antigens

Recombinant Vaccines

- Recombinant Vaccines
 - A vaccine produced from a cloned gene



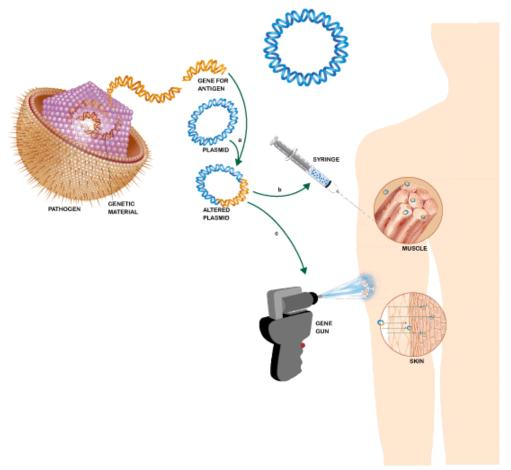
Video: Constructing Vaccines

19GET277/BFE/S.Bharath/AP-EEE

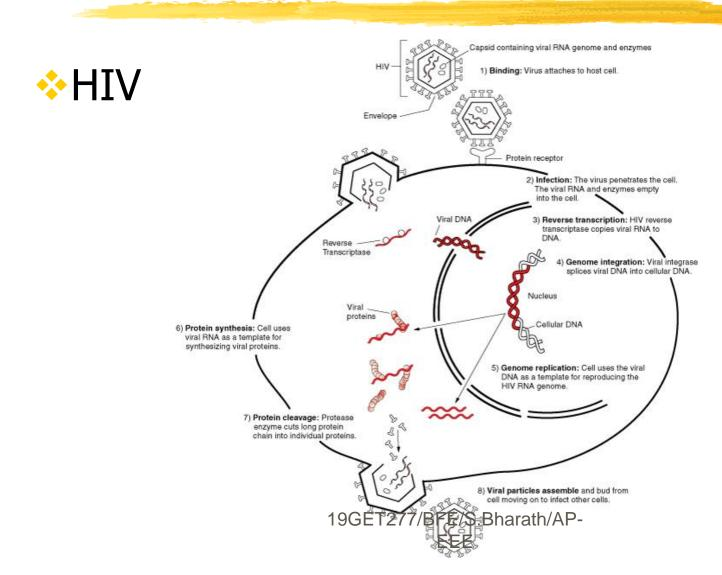
Recombinant Vaccines

DNA vaccines

 Direct injection of plasmid DNA containing genes encoding specific antigenic proteins

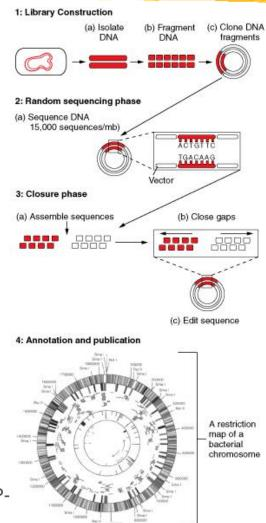


Bacterial and Viral Targets for Vaccines



Microbial Genomes

- Microbial Genome Program (MGP) –the goal is to sequence the entire genomes of microorganisms that have potential applications in environmental biology, research, industry, and health
- ❖ Sequencing Strategies →



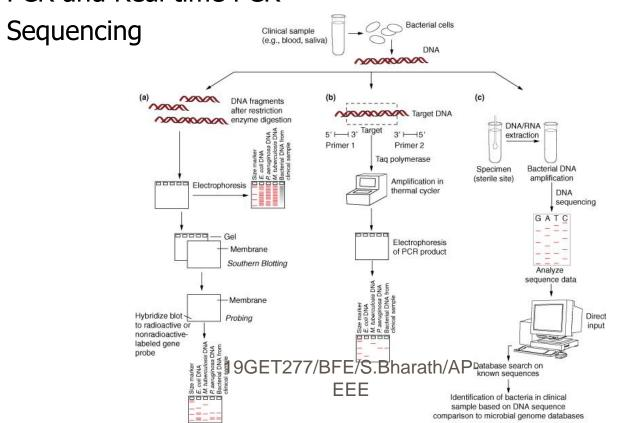
19GET277/BFE/S.Bharath/AP-

Microbial Genomes

- Why study viral genomes?
 - Decipher genes and their products so that agents that block attachment, block replication can be made

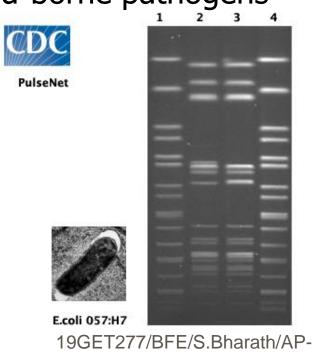
Table 5.4 EXAMPLES OF MEDICALLY IMPORTANT VIRAL GENOMES THAT HAVE BEEN SEQUENCED		
Virus	Human Disease or Illness	Year Sequenced
Ebola virus	Ebola hemorrhagic fever	1993
Hepatitis A virus	Hepatitis A	1987
Hepatitis B virus	Hepatitis B	1984
Hepatitis C virus	Hepatitis C	1990
Herpes simplex virus, type I	Cold sores	1988
Human immunodeficiency virus (HIV-1)	Acquired immunodeficiency syndrome (AIDS)	1985
Human papillomavirus	Cervical cancer	1985
Human poliovirus	Poliomyelitis	1981
Human rhinovirus	Common cold	1984
Severe acute respiratory coronavirus (SARSECT27	7/1347E/St. BASPING (SARS)	2003
Variola virus	Sma (E) EXE	1992

- Using Molecular Techniques to Identify Bacteria
 - RFLP
 - PCR and Real time PCR



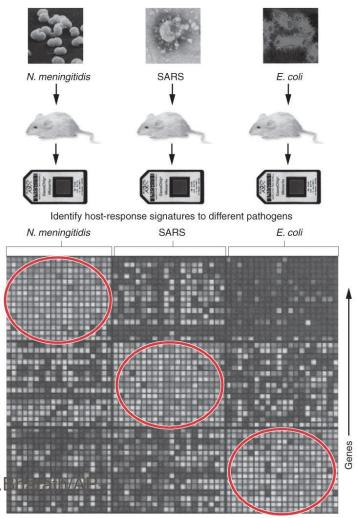
Molecular Diagnostics

- Application: Molecular Epidemiology
 - Pulse Net monitors disease outbreaks related to different strains of food-borne pathogens



EEE

- Microarrays for tracking contagious disease
 - PulseNet used to identify outbreaks



19GET277/BFE/S.E

Copyright @ 2009 Pearson Education, Inc.

Combating Bioterrorism

- The use of biological materials as weapons to harm humans or animals and plants we depend on for food
- Examples in History
 - Throwing plague infected dead bodies over the walls of their enemies



- Using Biotech Against Bioweapons
 - Postal service x-raying packages
 - Antibody tests in the field
 - PCR tests in the field
 - Protein Microarrays for detecting bioweapon pathogens

