

SNS COLLEGE OF TECHNOLOGY



Vazhiamyampalayam, Coimbatore-35

(An Autonomous institution)

Accredited by NBA-AICTE and Re-Accredited by NAAC-UGC with A+ Grade Approved by AICTE, New Delhi & Affiliated to Anna University, Chennai

DEPARTMENT OF PHYSICS

COURSE NAME: 19HST102- ENVIRONMENTAL SCIENCE

I YEAR / II SEMESTER

UNIT: 3. ENVIRONMENTAL POLLUTION

TOPIC: 3. WATER POLLUTION





BRAINSTORMING WITH RECAP



INTRO



• The contamination of a stream, river, lake, ocean or any other stretch of water, depleting water quality and making it toxic for the environment and humans.

• Any physical or chemical change in water that adversely affects the health of humans and other organisms





SOURCES

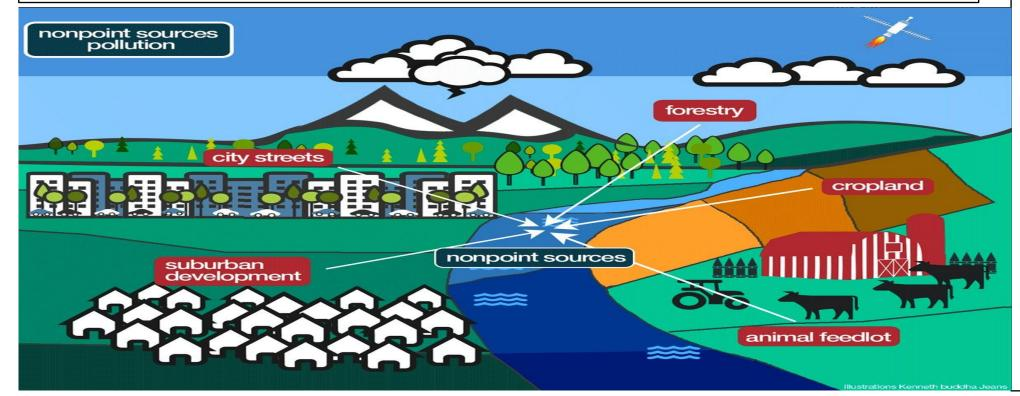



1.Point sources

Specific sites which directly discharge the effluents to water bodies

2.Non-Point sources

Non-Specific sites which are scattered







SOURCES



3.Industrial waste- Organic & Inorganic waste

4.Domestic / community waste











5. Agricultural waste

6.Oil spillage

7.mining

8. Ground water pollution

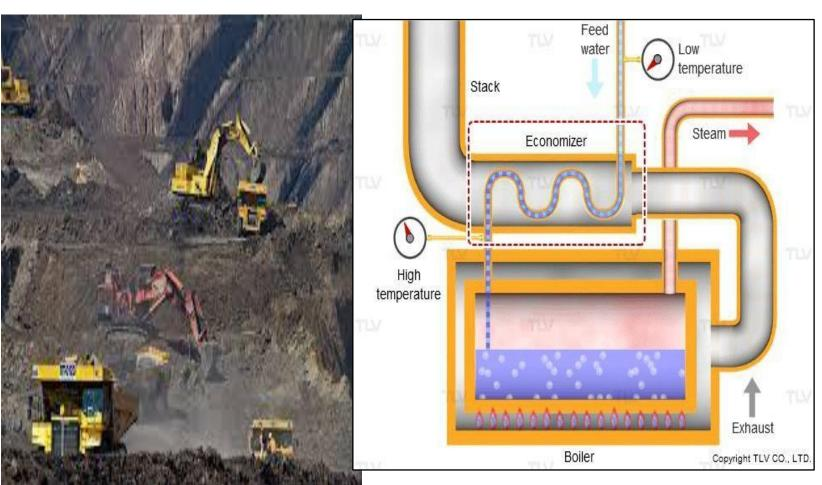
9. Waste heat


10. Air pollution

SOURCES













EFFECTS

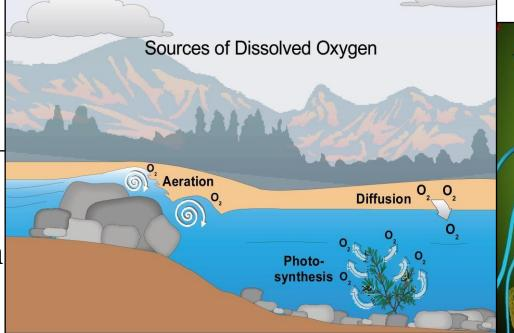


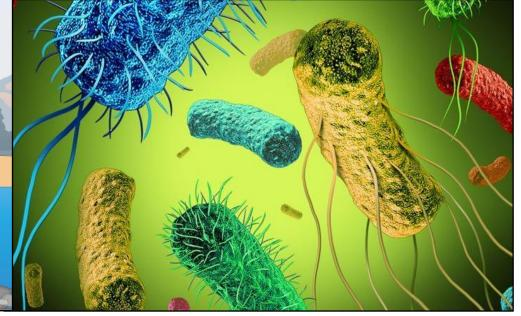
1.Pathogens


Spreading water born diseases like--

2.O2 demanding waste

- **DO** The amount of O2 dissolved in a given quantity of water at a particular temperature & atm
- DO varies 8-15 mg/l
- BOD
- The amount of O2 required for microorganisms to decompose the aerobic decomposers for biochemical degradation of organic matters in water











EFFECTS



• **COD**

• The amount of O2 required for chemical oxidation of organic matters in water using oxidizing agents like K2Cr2O7/KMnO4



Causes eutrophication

4. Toxic compounds

Bio accumulation

5. Effect of sediments

6. Effect of metals like Pb, Ar, etc









CONTROL MEASURES



1.Source control


- Waste water treatment- before discharge
- Plant more trees- avoid surface runoff
- Integrated usage of pest management
- N fixing plants
- Limits the usage of pesticides & fertilizers
- Proper drainage system
- Maintance of water bodies
- monitoring

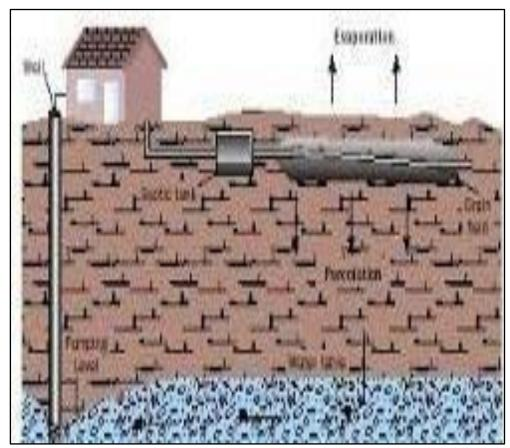




















WATER QUALITY PARAMETERS



Parameters	Water quality standard	Assigned weight (AW)	Relative weight (RW)
pH (pH unit)	6.5-8.5 (8.0)	2.1	0.095023
DO (mg/L)	5.0	4.0	0.180995
Turbidity (NTU)	5.0	2.4	0.108597
Conductivity (µS/cm)	250.0	2.7	0.122172
Hardness (mg/L)	100.0	1.1	0.049774
Alkalinity (mg/L)	100.0	1.6	0.072398
Na (mg/L)	200.0	1.0	0.045249
BOD (mg/L)	5.0	3.0	0.135747
NO_3 ($\mu g/L$)	50.0	2.2	0.099548
NO_2 ($\mu g/L$)	3.0	2.0	0.090498
Total		22.1	1.0



ASSESSMENT



List out the various sources & effects of water pollutants			





SUMMARY



REFERENCES



- 1. Dr. A.Ravikrishnan, Environmental science & Engineering" Srikrishna hitech Pub. Co. Ltd, 2013.
- 2. G.Tayer Miller: Environmental Science", Cenage Learning India Pvt Ltd, 2011.
- 3. Benny joseph, "Environmental science & engineering" Tata McGraw-Hill.Pub.Co.Ltd. New Delhi.2009.