








Kurumbapalayam(Po), Coimbatore - 641 107 Accredited by NAAC-UGC with 'A' Grade Approved by AICTE, Recognized by UGC & Affiliated to Anna University, Chennai

#### Department of AI & DS

**Course Name - Internet Of Things & AI** 

III Year / V Semester

**UNIT 2 - DESIGN METHODOLOGY** 





#### **Information Model Specification**

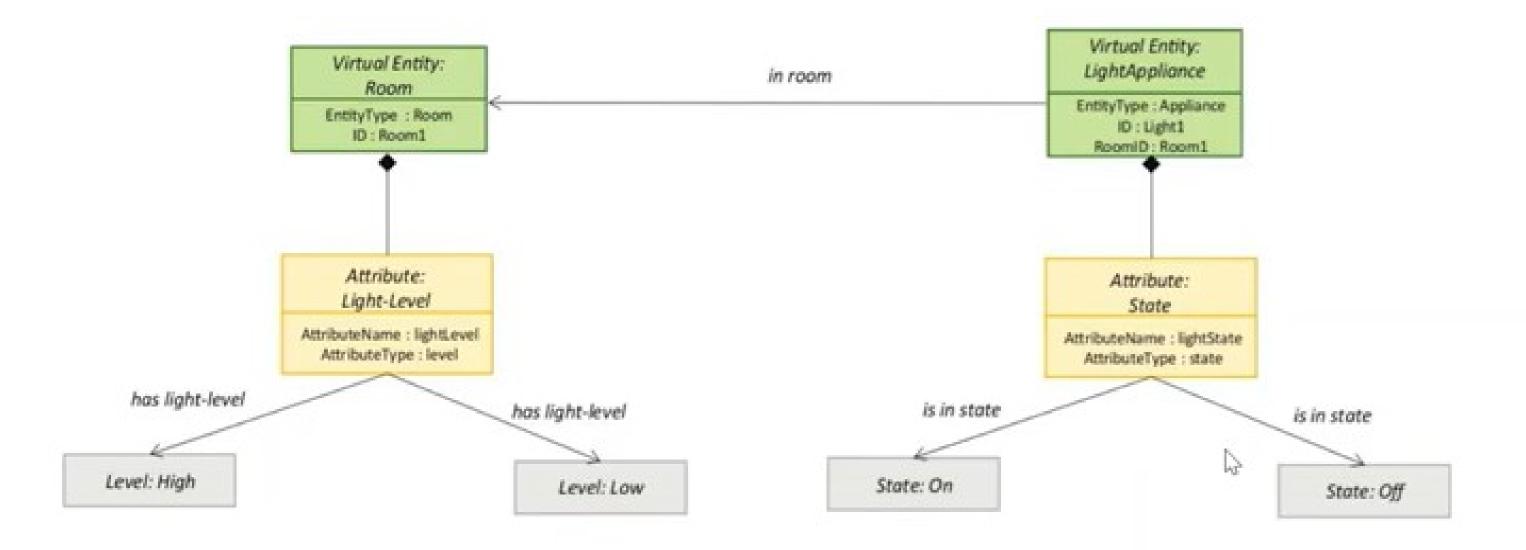


- The fourth step in the IoT design methodology is to define the Information Model.
- Information Model defines the structure of all the information in the IoT system, for example, attributes of Virtual Entities, relations, etc.
- Information model does not describe the specifics of how the information is represented or stored.
- To define the information model, we first list the Virtual Entities defined in the Domain Model.
- Information model adds more details to the Virtual Entities by defining their attributes and relations



# Step 4: Information Model Specification







#### **Service Specification**

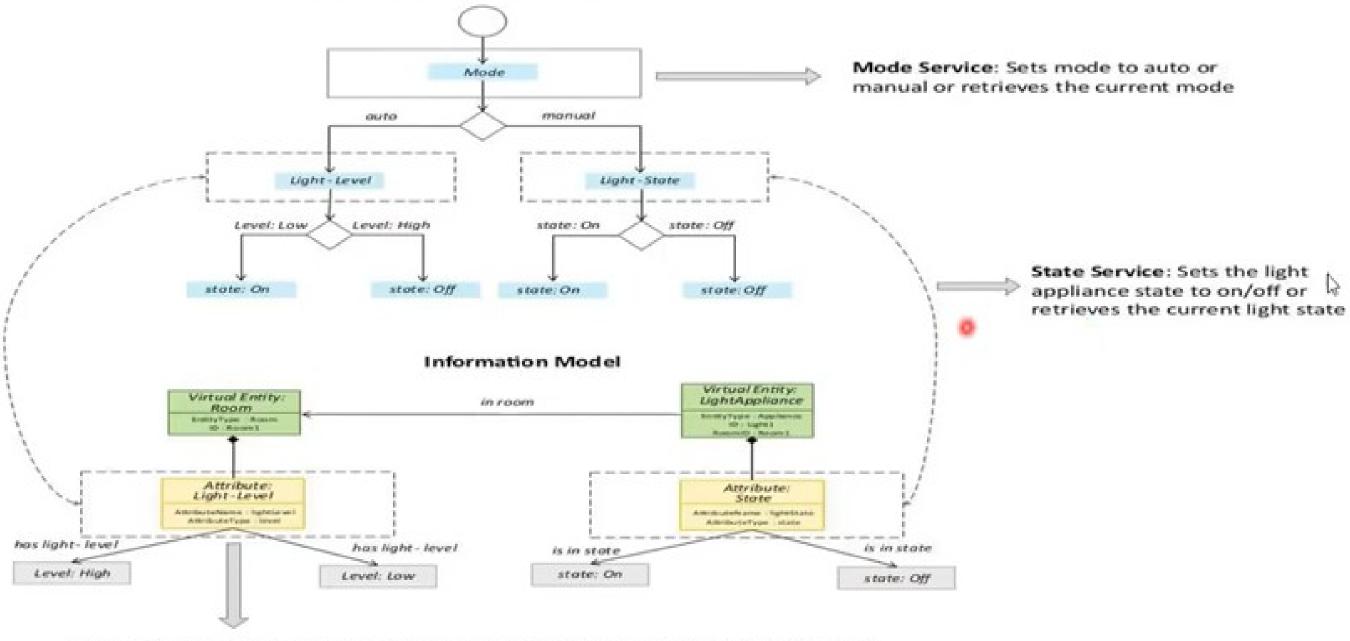


- The fifth step in the IoT design methodology is to define the service specifications.
- Service specifications define the services in the IoT system,
- service types,
- service inputs/output,
- service endpoints,
- service schedules,
- service preconditions and service effects.
- From the process specification and information model, we identify the states and attributes.
- For each state and attribute we define a service.
- These services either change the state or attribute values or retrieve the current values.



### Step 5: Service Specifications

**Process Specification** 

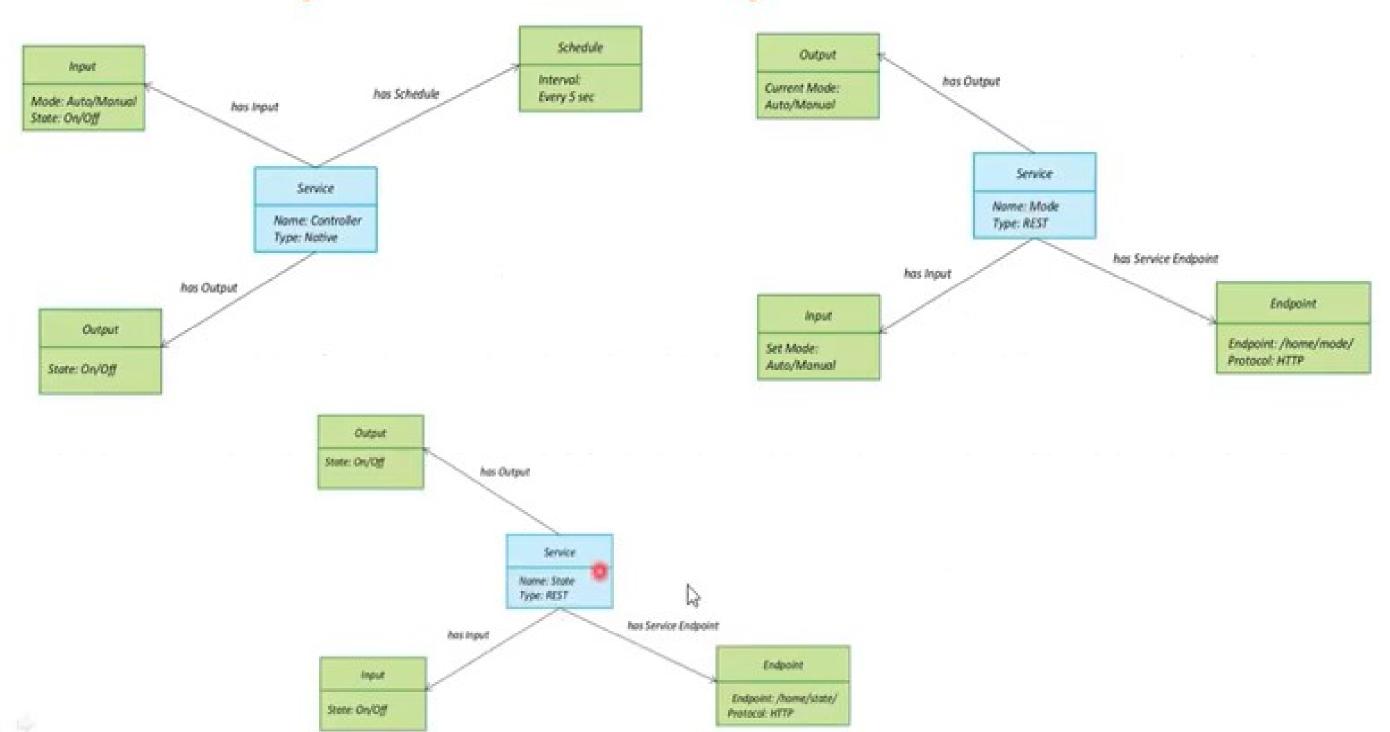


Controller Service: In auto mode, the controller service monitors the light level and switches the light on/off and updates the status in the status database. In manual mode, the controller service, retrieves the current state from the database and switches the light on/off.





## Step 5: Service Specifications







#### **THANK YOU**