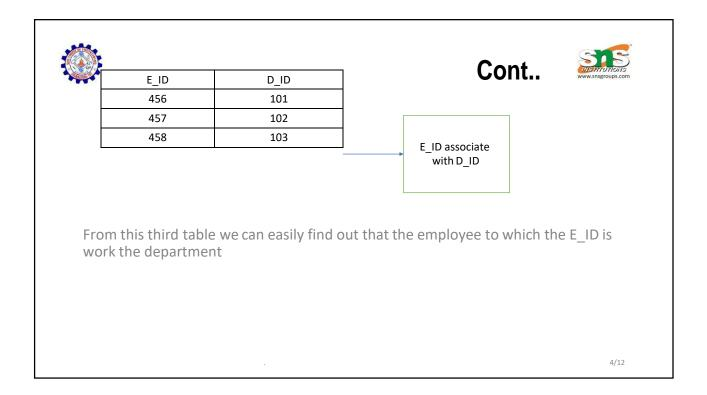
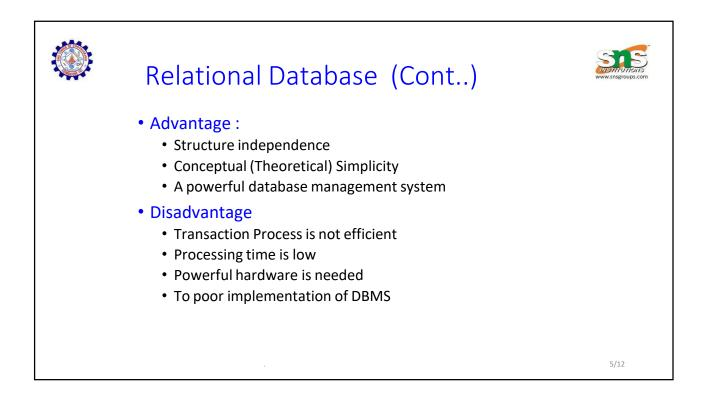
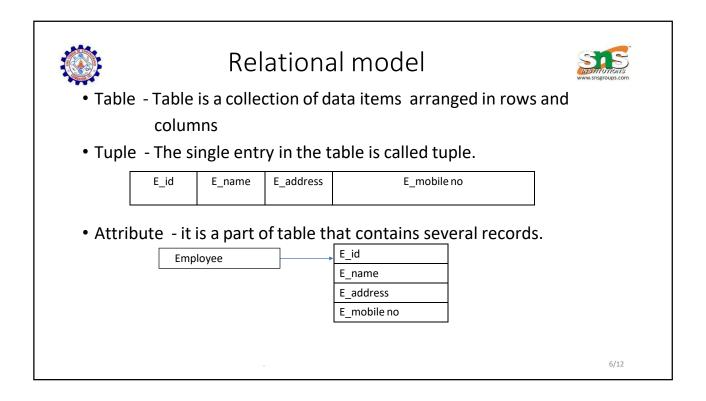
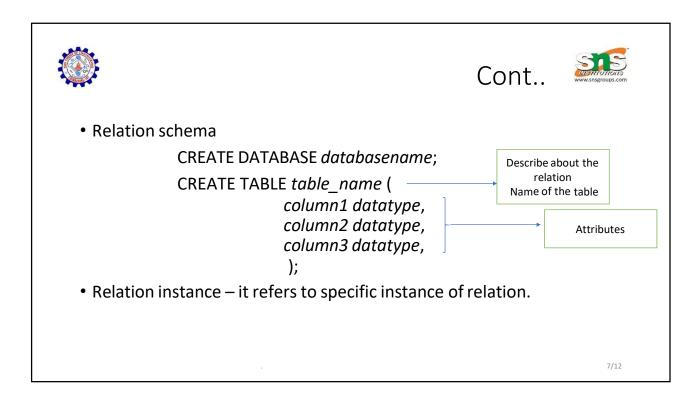


RELATIONAL DATABASE - For Exam					
the	example	of employee	table	in which	
on al	pout the em	ployee is store	d.		
	E_NAME	Mobile no		Fach your of the	
	ravi	7894561231		Each row of the table indicates the	
	karthik	9876543212		information about employee details	
	Kumar	9856742135		employee details	
	Kumar	9856742135		employee details	
	Kumar D_NAME	9856742135 Landline No		employee details	
	D_NAME	Landline No		D_iD associated	
	D_NAME Production	Landline No 2233456			









• Null	Attribute		Cont	WWW.SINSPOUPS.com
	a null is a special s wn or inapplicabl		ent of datatype wh	nich mean either
	E_ID	E_NAME	Mobile no	
	456 r	avi	7894561231	
	457 k	arthik	9876543212	
	458 K	umar	9856742135	
	459 J	ovit	Null	
•	ree – total no.o degree -3	f column preser	t in the relationa	l database.
	0	456	ravi	7894561231
			1	8/12

			Cont	WWW.Sngroups.com
 Cardinality – 	Total No.of tu	ples present in t	he relational data	base.
Г	E_ID	E_NAME	Mobile no]
	456	ravi	7894561231	
• Cardinality - 2	2			

		Problem					
• Fi	nd out the follo	owing for giv	en staff table	!			
1.	No.of column	S					
2.	No.of tuples						
3.	Different attri	butes					
4.	Degree						
5.	Cardinality						
	Staff id	Name	Sex	Designation	Salary	DOJ	
	551	Kavi	М	AP	25000	20-oct-2008	
	552	Selvi	F	AP - I	35000	20-july-2009	
	553	tamil	F	AP-II	45000	20-dec-2010	
				I	1		

